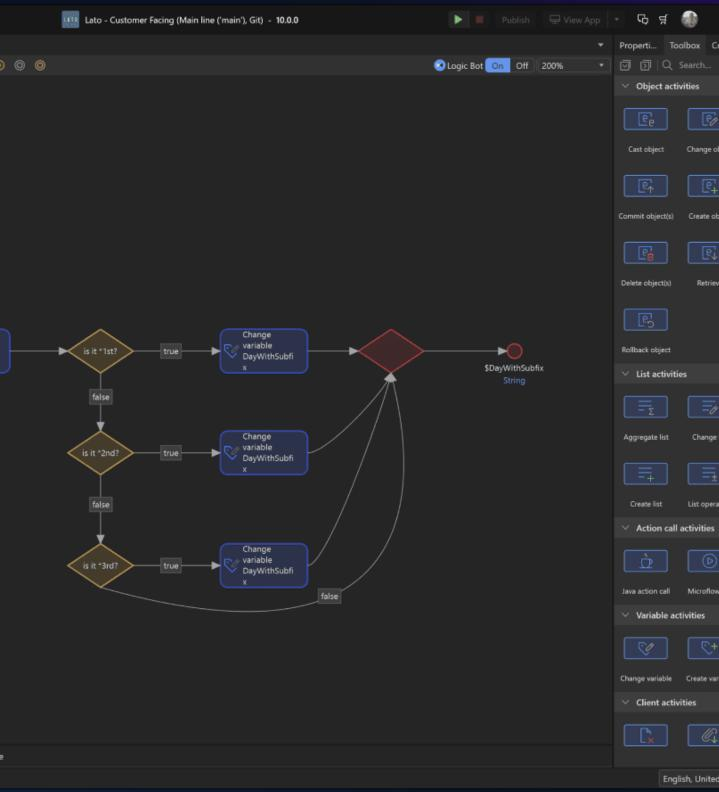
Mendix Technical Platform Overview

	mx	File	Edit	View	App	Run	Version C	ontrol	Langu	age I	Help			
Арр	Explor	er Pag	e Explor	er			(b) D.9	S_SetDa		[Main]	• ×			
Ø	D	Q Sear				ब					a D			00
	• 🗘	l App 'La	ito - Cus	tomer Fa	scing'									
	0 🛱	System												
	o 🛱	Main												
	0	윰 Dor	main mo	del										
	0	🔍 Sec	urity											
	0	🍪 Set	tings											
	Ý °	🗀 Mic	roflows						7 19. j					
		0 🕑	ACT_Da	ta_Reset				Activ Activ						
		0 🕑	ACT_Us	ers_Rese	t									
		0 🕑	AfterSta	rtup										
		0 🕑	ASU_Bik	eActivity	/									
		0 🕑	ASU_Cr	eateDerr	oAccou	nts								
		0 🕑	ASU_Da	ta_Starti	Jp			_					este S	telan
				DateSubl	ix			C)				eate S riable	unng
			DSO_Ge									Day	WithS	ubfix
				edback_(
				edback_(
				apshotD										
				erAccou	nt_Creat	e								
		🗀 Nar												
		C Ord												
		🗀 Pag												
		C Res												
		Catalog												
		LatoBik												
		TextAna												
		Translat												
		Feedba		misation										
		Mainte		mator										
		Lato_N												
	V ()	1 2010-14	ative											
							Stories	0	Change	s 2	Best Pr	actice B	ot (Console
< Read	v					;								



This is a good example of a general rule:

if a program writes your code for you, the code will be more correct and reliable than if you write it yourself by hand.

If the generator is improved, for example to produce better code, everyone benefits; by contrast, improvements to one hand-written program do not improve others.

Kernighan, Brian. UNIX: A History and a Memoir (p. 96). Chapter 5.






The Perception of Code

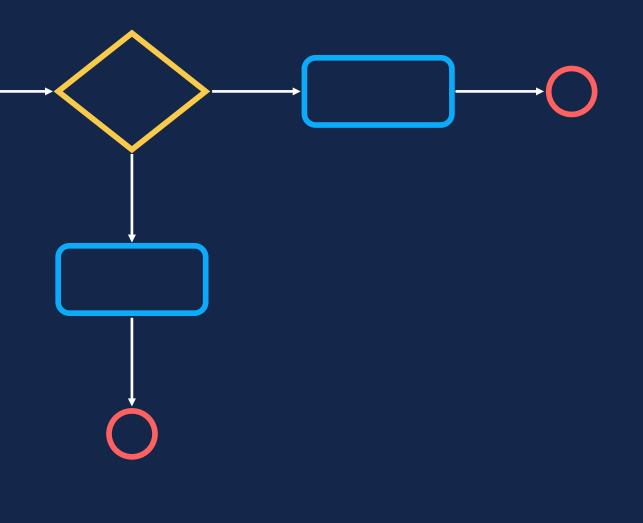
What people think coding looks like

 \leftarrow



 \square

What coding also looks like



Evolution of Code – A Journey of Abstraction

Low-level – Machine Level

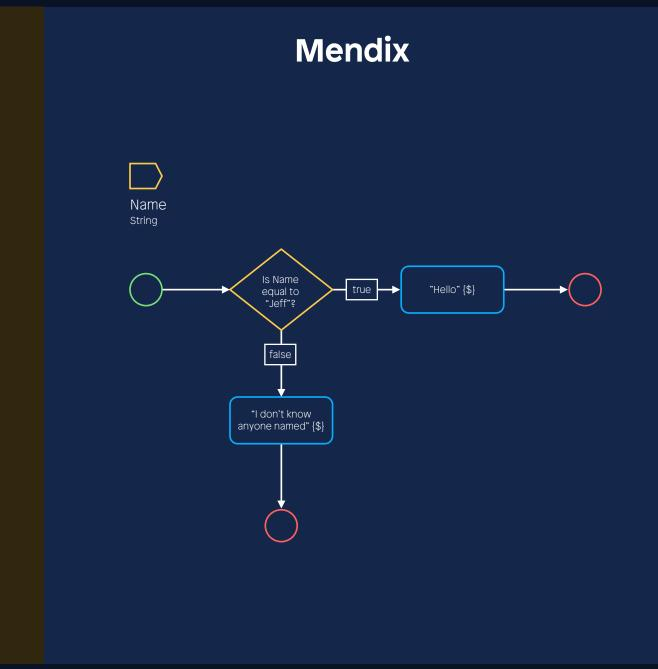
 \leftarrow

High-level - Further Abstraction Object Oriented & Functional

BINARY	ASSEMBLY	С	Java
$\begin{array}{c} 01100100\\ 01100001\\ 01101100\\ 01101001\\ 01100101\\ 01100101\\ 01100000\\ 011000000\\ 011000000\\ 01100101\\ 01100101\\ 01100101\\ 01100101\\ 01100101\\ 01100101\\ 11101001\\ 11010101\\ 011010101\\ 10101010$	SECTION .data msg db 'Hello World!', OAh SECTION .text global _start start: mov edx, 13 mov edx, 13 mov ecx, msg mov ebx, 1 mov ebx, 0 int 80h mov ebx, 0 ; return 0 status on exit - 'No Errors' mov eax, 1 ; invoke SYS_EXIT (kernel opcode 1) int 80h	<pre>#include <stdio.h> #include <string.h> void hello_world(char name[]){ if (strcmp(name,"Jeff") == 0){ printf("Hello %s\n", name); }else{ printf("I don't know anyone named %s\n",name); } int main() { // printf() displays the string inside quotation hello_world("Jeff"); return 0; } </string.h></stdio.h></pre>	<pre>public class HelloWorld{ public static void main(String []args){ hello_world("Jeff"); } public static void hello_world(String name){ if(name.equals("Jeff")){ System.out.println("Hello "+name); }else{ System.out.println("I don't know anyone named "+name); } } }</pre>



Visual & AI Programming



18+ Years of evolving the Mendix Platform

China Cloud

 \leftarrow

Deploy and manage apps running on Tencent Cloud

Native Mobile

First Low Code Platform to support Native mobile apps

Mendix Assist

AI Assisted development tools added

Marketplace

Marketplace introduced to help with sharing components

Mendix Connect

Simplifying Low-Code data integration

Extensibility

Use or create app or platform extensions

Cloud Native

Rearchitected platform ensuring apps are Cloud Native by default

Microflows / Nanoflows

A new visual language to simplify the building of complex logic

AWS

Simplified integration of AWS services

SAP

SAP Global Reseller agreement including support for HANA & BTP

Workflow

A process-first approach to app development without constraints

Control Center / Portfolio Manager

Governance of your low-code DevOps process

Developer Portal

Collaboration and project management portal

Version Control

Enterprise grade GIT version control including branching and merging

Testing tools

Low-code testing tools for functional, performance and quality

Domain Model

Visual data definition builder

Designed to deliver at scale

+200KApps

Transactions

 \leftarrow



Order Management

- 10s of millions of events processed per day
- 1.5M packages sorted daily
- 4.5M users can track their parcel delivery with PostNL's app

Integration bdc*

Core Lending System

- Over 100 integration points
- 30 months with C# vs. 8 months with Low-code
- Microsoft Dynamics & SharePoint, Fico Blaze Advisor



Services Portal

- 3.3M residents using portal services
- 13K employees daily active employees
- 1.5M visits to the portal per month

+50M**End Users**

Compliance mercury

Digital Thread

- Leverages Kubernetes using Mendix for Private Cloud

- Supplier of defense contractors
- Offline Deployment in a secure

environment behind two firewalls

Mendix supports you in any implementation

Best of breed: Full Spectrum



 \leftarrow



Native Mobile

Optimal user experience and best device integrations

(Powered by React Native)

Responsive Web

Quickest development from a web application

(Powered by React JS)



PWA

Simple user adoption without AppStore dependencies

(Powered by React JS)



Immersive

Leverage AR and VR to create unique experiences

(Powered by Babylon JS)

Cloud Native By Default

Run cost effectively and efficiently


• Minimize compute spend

 \leftarrow

• Auto-scaling to respond to user load

Ensure safety, security, and reliability

- Maximize uptime with resilient architecture
- Secure application runtime





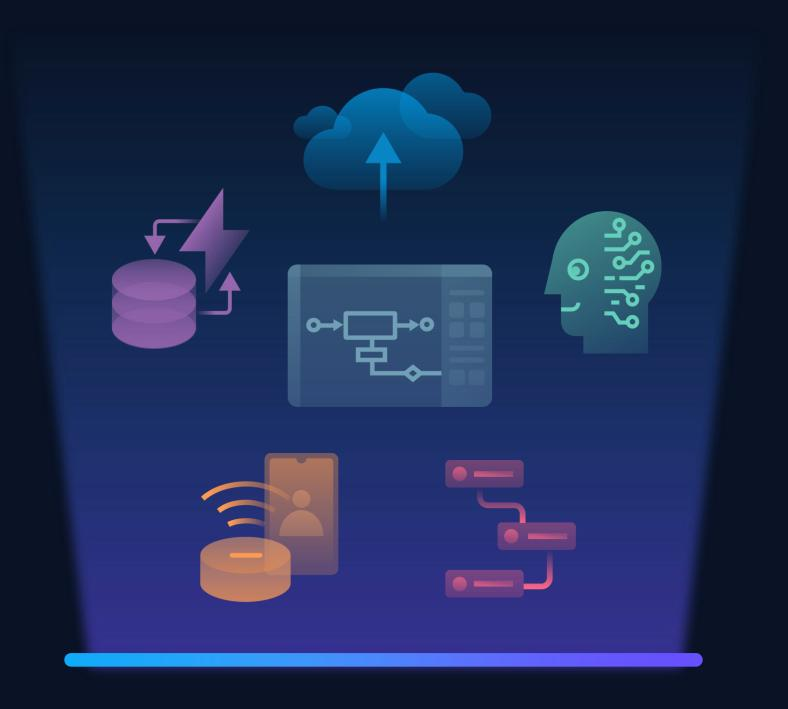


Low-Code as a feature.

 \leftarrow



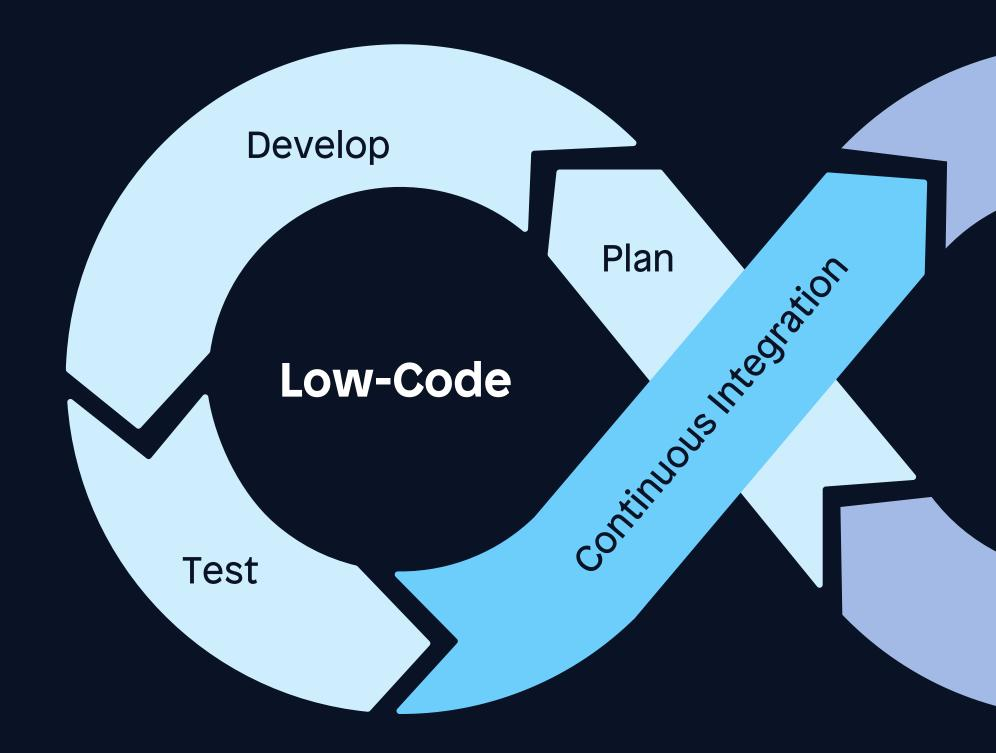




Low-Code as a foundation.

Mendix Low-Code DevOps Platform

 \leftarrow



Deploy

DevOps

Monitor

Planning


 \leftarrow

Manage deliverables the way that works for your organisation



Manage Deliverables

 \leftarrow



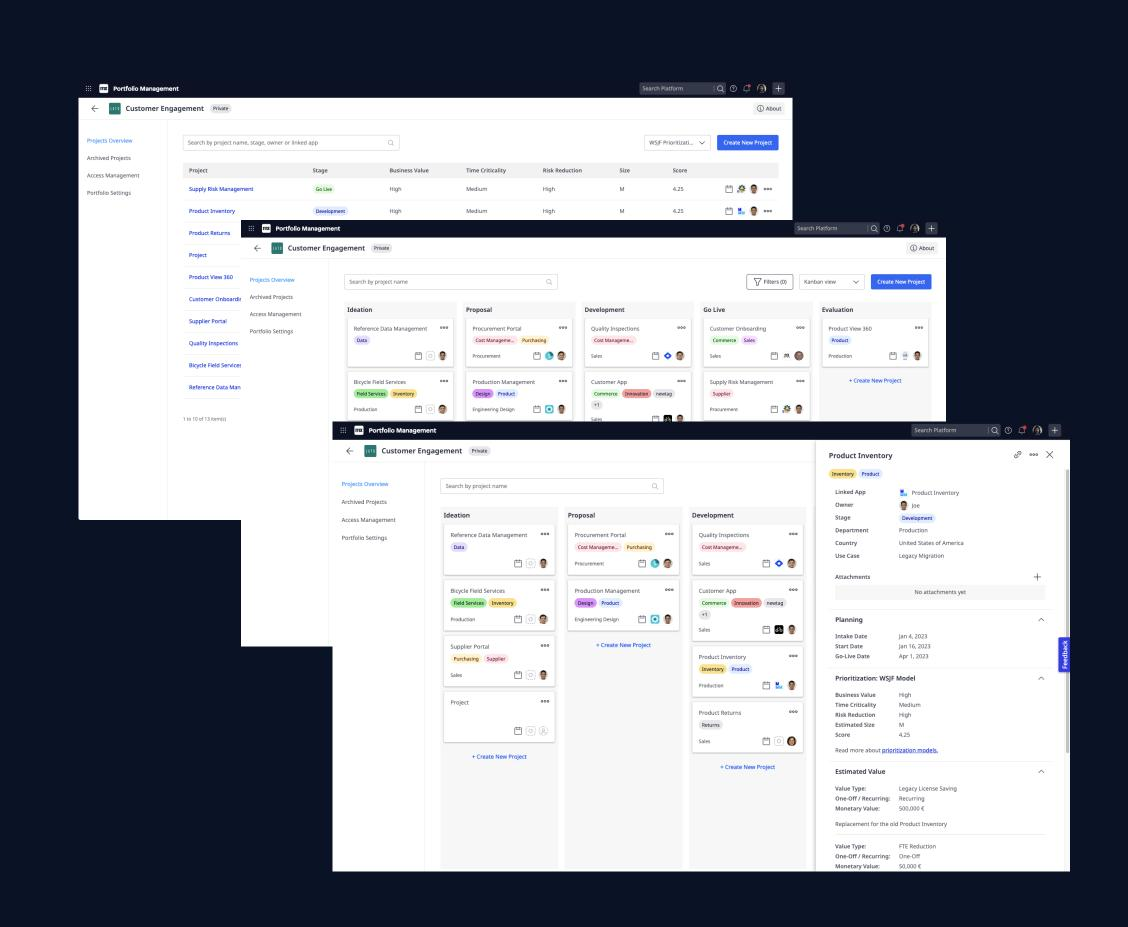
Jird

Jira Connectivity

Mendix Portfolio Management

- Collaborative Project Planning
- Cost/Benefit Analysis
- Industry standard prioritisation
- Project Archiving

 \leftarrow

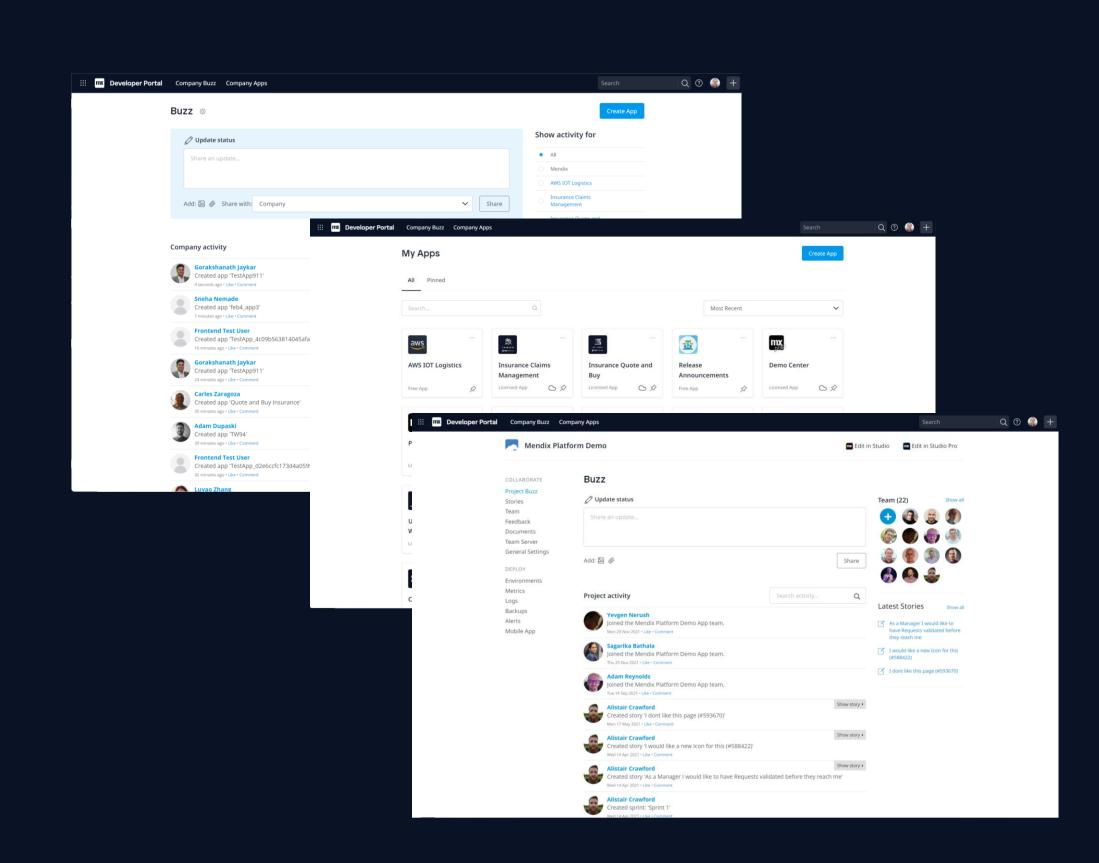


Mendix Developer Portal

Social Buzz

 \leftarrow

- Agile Project Management
- Team Development
- Feedback Management

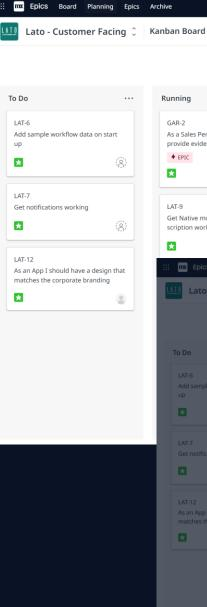


Epics - Stories & Collaboration

•Scrum and Kanban project management

 \leftarrow

- Manage Stories, Sprints and tasks
- •Story point estimation
- •User assigned tracking

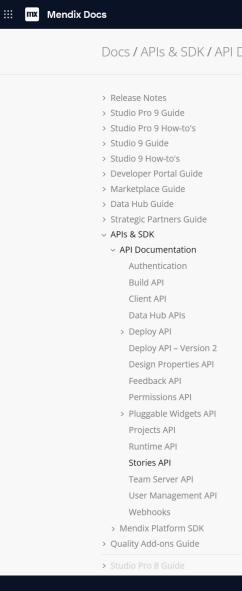


			Sea	arch Platform	IQ 🛛 🗘	+ ۱			
• 10 stories 15 pts			Pr	roject Buzz 🖉	Create Epic	eate Story			
			Search Stories			Q			
··· Dev Review		Acceptance Test		Done					
	w I should be able to ons based on the AI 5 (2)	LAT-11 As a System I should check th level of the bike before purch be completed		GAR-3 As a system I sh documents usin # EPIC	ould be able scan g AI 4	•			
obile microphone tran- king	workflows	LAT-8 Fix workflow dashboard	0	_		Foothack			
S Board Planning Epics Archive					Sei	arch Platform			
- Customer Facing 💲 Kanban Board	GAR-5 5 pts As a workflow I should be	e able to make decisions bas	ed on the AI	e ²	× Р	roject Buzz 📝	Create Epic		y
··· Running	Description Add more details to this story			Add Description	Search Stories	Done			
le workflow data on start GAR-2 As a Sales Pe provide evide 4 EPIC	Assign To Unassigned Status	↓ ✓ Assign to	Me		stock se can	documents u			
ations working LAT-9 Get Native m Scription wo	Dev Review Tasks + Add Task	v			5		4	8	Feedback
I should have a design that he corporate branding	Story Type Feature Linked Epic	~							H
	Tags Enter tag name Story Points 5			V					
	Attached Files		C	ancel Save Story					



Extend the platform with your own toolset utilizing our extensive APIs Allows for the full control over:

- Projects
- Sprints
- Stories
- Feedback



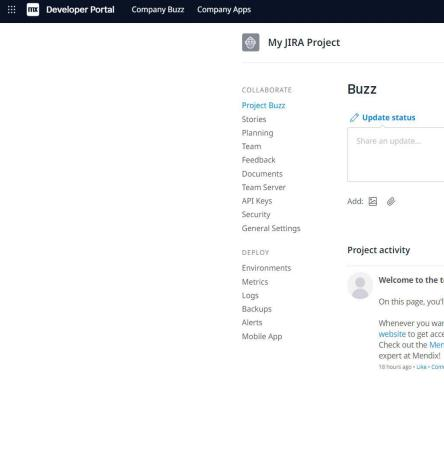
				Search	
ocumenta	ation / Stories API				
	Stories Al	וכ	🖍 Edit	Table of contents	ر ع
	1 Introduct The Mendix Stories API a in your Mendix projects.	ON llows you to retrieve, create ar	1 Introduction 2 Published Microflows	Feedback	
		d below; actual authentication	d 'password'. These are the public of requests is done through API		
	available here: Get WSDI Service.	You can find out how to do th	ervice using the WDSL for this service, nis in How to Consume a Complex Web		
	2.1 Microflow	Microflows CreateSprint new sprint for the specified pr			
	sprint.				
	Parameter Name ApiKey	Parameter Type String	Description The API Key the application uses to access the Stories API for this project.		
	DurationInWeeks	Integer/Long	Duration of the new sprint in weeks.		ENGLISH 🔻

Jira Connectivity

 \leftarrow

Leverage your existing investments in Jira with Mendix. The Jira connectivity service provides:

- Seamless integration with JIRA
- Update JIRA requirements from inside of Mendix
- Connect development changes to requirements
- No replication between Mendix & Jira



Jird

					a 🛛 🗘 🎡 🕂
	🖉 View Ap	p 🚾 Edit i	n Studio 🛛 🚾 Edit in	Studio Pro	
us			Team (1)	Show all	
ite			🛨 🐣		
		Share			
1	Search activity	Q			
e to the team space of your app.					
page, you'll stay up-to-date with all discussions rela	ted to your app projects.				
ver you want to learn more about building Mendix a to get access to reference guides, APIs, the Mendix ut the Mendix Academy website if you want to take	forum, how-to's, videos, a	nd more.			

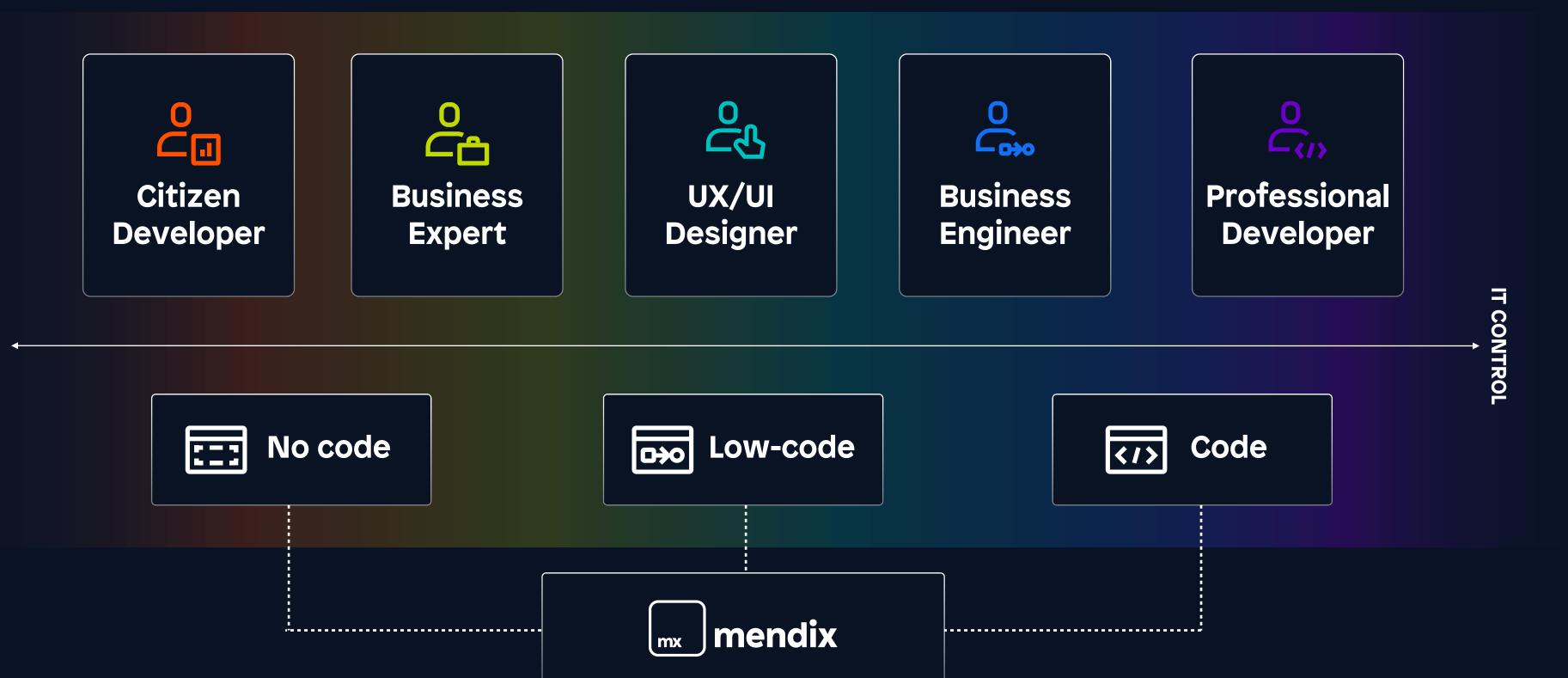
Development

 \leftarrow

Unlocking the true potential of every developer

mx mendix A Siemens Busines

Powering Fusion Teams



BUSINESS AGILITY

Mendix Application Development Architecture

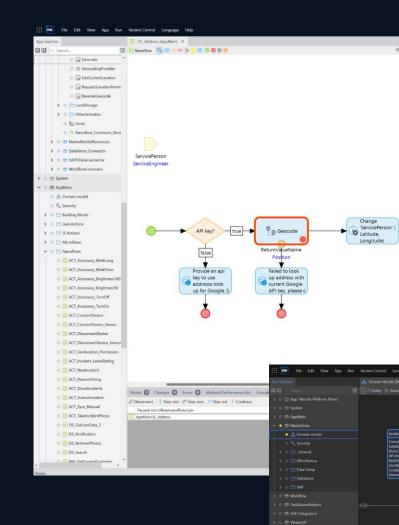
mx Mendix Application			
Presentation Layer	Web	Mobile	Table
Logic Layer			
Data Layer			A second se

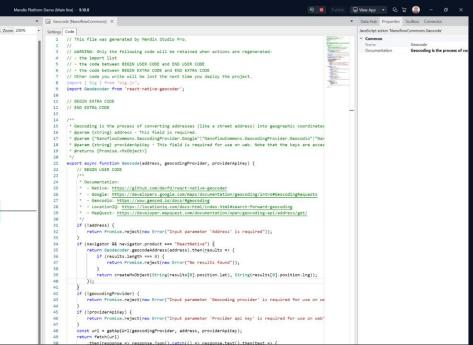


Mendix Studio Pro

 \leftarrow

- Desktop IDE Install or run installation-free
- Develop without connectivity
- Wide set of capabilities
- Light and Dark mode Support





 No.
 Dependence of Repertence of Reperten

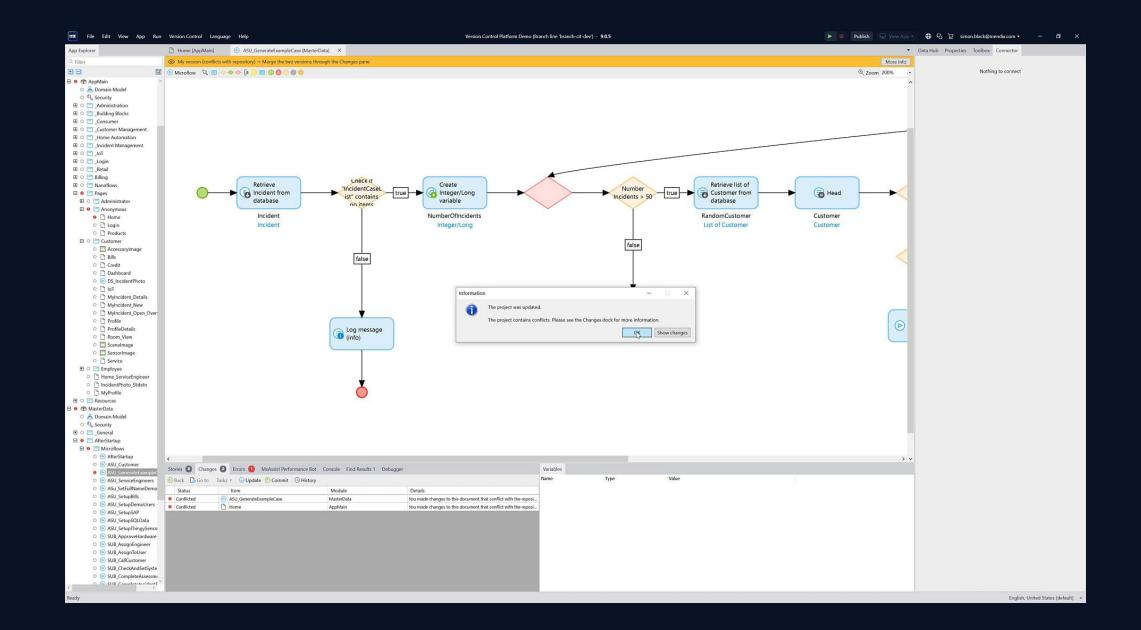
nges 🜖 Errors 🍥 MixAssist Performance Bot Console Find Results 1 Debugger

v 🕡

Visual Merging

Changes are recorded and compared against other revisions to detect conflicts and manage updates.

- Mendix delivers an **industry first algorithm** to ensure developers can visually handle conflicts and merge updates.
- Developers can retrieve changes from the versioning repository for components of the applications (i.e. pages, microflows, integrations, etc.).



Leveraging the right version control system

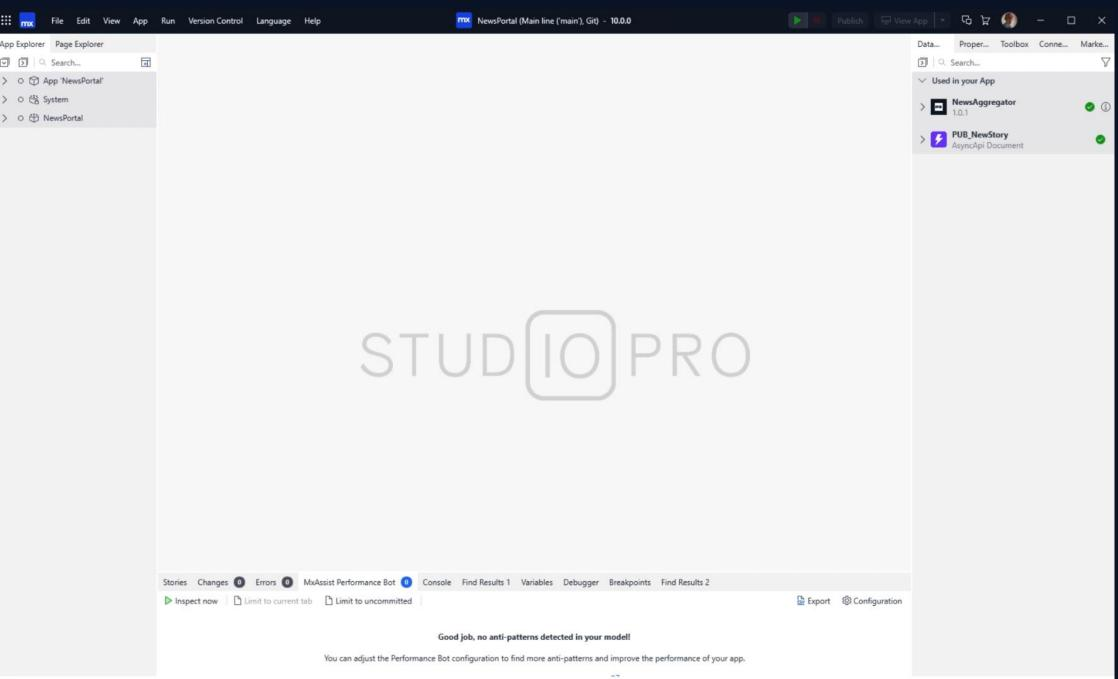
When it comes to version control systems, Mendix supports the highly popular Git.

Mendix supports branching and merging with full auditability.

Developers have autonomy on whether to host their repositories with Mendix or externally.



 \leftarrow



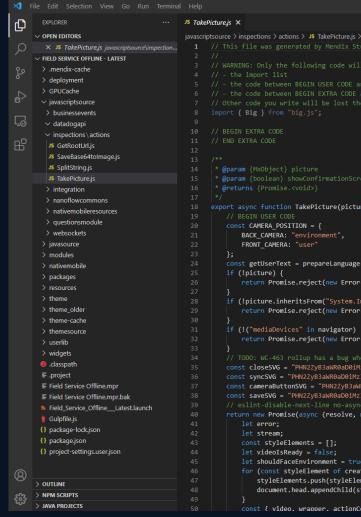
English, United States (default)

Leverage your own IDE to build Extensions

- Build extensions to the Model
- Run, Debug and Extend

 \leftarrow

- Full Java & JavaScript API to access model
- Version controlled
- Leverage package managers such as NPM and Maven







xport async function TakePicture(picture, showConfirmationScreen) onst getUserText = prepareLanguage() return Promise.reject(new Error("Input parameter 'Picture' is required.")) mage")) { return Promise.reject(new Error(`Entity \${picture.getEntity()} does not inherit from 'System.Image'.`)); F (!("mediaDevices" in navigator) || !("getUserMedia" in navigator.mediaDevices)) turn Promise.reject(new Error("Media devices are not supported.")); eturn new Promise(async (resolve, reject) =>


let shouldFaceEnvironment = true (const styleElement of createStyleElements(createStyles())) { styleElements.push(styleElement) ment.head.appendChild(styleElement)

 $actionControl switchControl closeControl createAction controlsWranner createActionAndSwitch } = createFirst$

Mendix AI Assistants

 \leftarrow






Logic Bot

Assists developers by recommending context-aware next most likely activities in microflow design and auto parametrizing the selected action

Best Practice Bot

Assists developers in optimizing their app during development by detecting anti-patterns and recommending contextualized suggestions on how to refactor the app model based on the Mendix best practice



Validation Assistant

Assists developers in creating high quality page validation microflows using prebuilt expressions \leftarrow tover = showOnHover(UserDetailsCard)

{styles.container}

(CARD HOVER DELAY)

faryLink,

feAvatar.

Low code abstracts traditional code into human-readable logic and design, dramatically reducing software development costs and accelerating time to value.

styles_linkContainer, inline && styles.inlineContainer [styles_inlineLink]: inline. {classNames(styles.name [styles.secondaryLink]: secondar

return "I don't know anyone named " + name;

function hw(name)

else

hw("Jack");

var strText;

if(name == "Jeff")

return strText

strText = "Hello " + name;

3

4

5

6

7

8

9 10

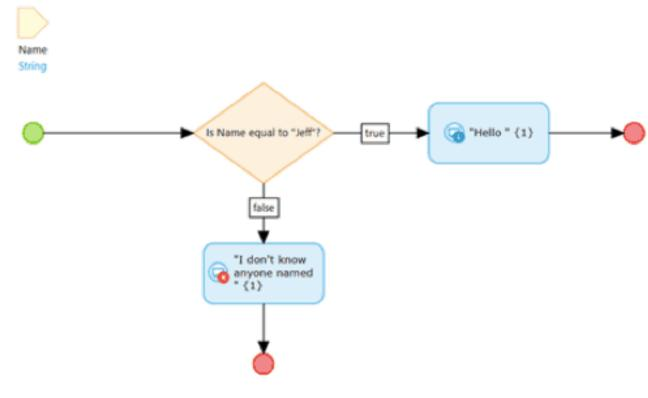
11

12

13

14 15

16



cli className={styles.foo

{this.renderFooterMain()) {this.renderFooterSub()}



 \leftarrow

Low-code approach to packages

- Application functionality is broken into modules
- Modules are reusable across applications
- Modules contain: Data, Logic, Pages and Security

Ensuring Reuse

- Modules are independent and can be updated when desired
- Modules are shareable via Mendix Marketplace (Public or Private)
- Modules can be made Editable or Protected. Making a module protected ensures that it cannot be changed and enables the developer to hide implementation details

App Explorer	
Q Filter	
± -	4
> 💿 🗇 Ap	p 'Test'
🗸 o 😁 Sys	tem
o 🏯	Domain model
∘ ∷≡	ContextType
∘ ∷≡	DeviceType
∘ ∷≡	EventStatus
o h <u>e</u>	Images
∘ ∷≡	QueueTaskStatus
0 🕟	ShowHomePage
∘ ∷≡	UserType
o 📩	VerifyPassword
∘ ∷≡	WorkflowState
∘ ∷≡	WorkflowUserTaskState
🗙 😐 🔁 My	FirstModule
o 🏯	Domain model
🗸 o 🗎	Pages
•	Customer_Details
•	🖺 Home_Web
• 品	EmployeeOnboarding
0 👼	Images
• •	Microflow
• 🗅	Page
• 品	Workflow

Domain Models (Data)

Low-code approach to Data

• Based on ERD

 \leftarrow

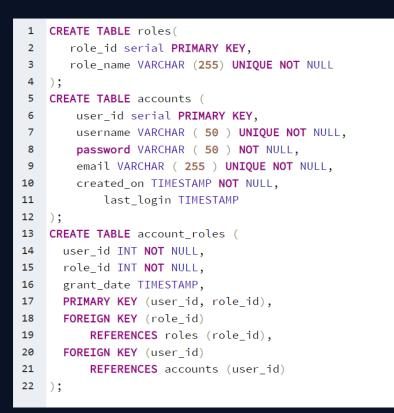
- Visual representation of data
- Contains both persisted and in-memory data
- Leverages Entities, Attributes and Associations
- Controls all updates to underlying database of your choice

Ensuring Reuse

- Each Module contains a domain model ensuring that data structures can be reused
- Entities can Inherit from each other
- Updates to Domain Model are propagated to all other concepts (Pages, Logic and Security)

Role	ND.	Account_Role		Account
Role_Name (String)	Account_Role_	Role Grant_Date (Date and	I time) Account_Role_	Account Username (String) Password (String) Email (String) Created_On (Date and time
		~		Last_Login (Date and time)

Visual Code (Domain Model)



Workflows

 \leftarrow

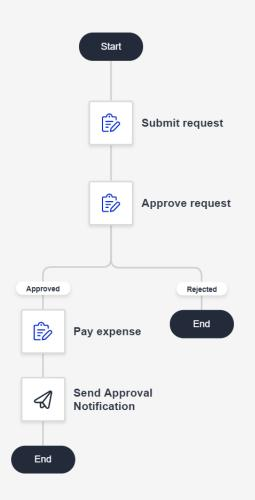
Low-code approach to process automation

- Visually express the business process
- Dedicated workflow editor that is fast and accessible
- A visual approach to object state-based workflow
- Drag & drop human tasks and automated tasks
- Able to run long-lived processes

Accessible for all developers

- Natively part of the developer experience
- Works with pages, microflows, security etc.
- Seamless handover between developers

Expense approval



Microflows & Nanoflows (Logic)

Low-code approach to logic

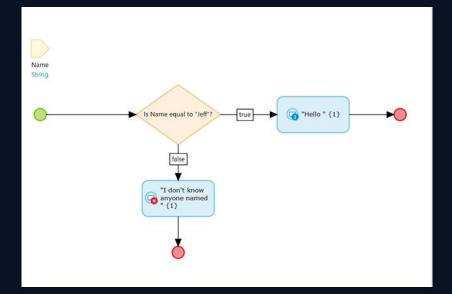
• Short lived function

 \leftarrow

- Visual coding language
- Runs both Client-side (Nanoflows) and Server-side (Microflows)
- Contains: Parameters, Actions, Decisions, Loops and Merges.

Ensuring Reuse

- Extend using Java or JavaScript actions
- Create your own Low-Code actions using JS or Java
- Encapsulate logic as actions to encourage reuse.



Visual Code (Microflow & Nanoflow)

Textual Code (JavaScript)

Task Queues

 \leftarrow

Low-code approach to background execution

- Microflow or Java code execution in the background
- Developer-defined Queues with control of number of concurrent executions (threads)
- Execution across nodes in a clustered deployment
- Automated restart of incomplete tasks

Ensuring Reuse

- Each Task Queue can execute tasks of different types
- No time limit on task execution
- Push lengthy processes into the background to minimize user inconvenience

sk Queue 'ExperienceDay.ExperienceDaySetupQueue'									
Task Queue allows Microflows to be executed in the background.									
1		Edit.							
○ Per node									
[ОК	Canc	el						
	lows to be executed in the background. 1	lows to be executed in the background. 1 O Per node	lows to be executed in the background. 1 Edit O Per node						

Pages (UX/UI)

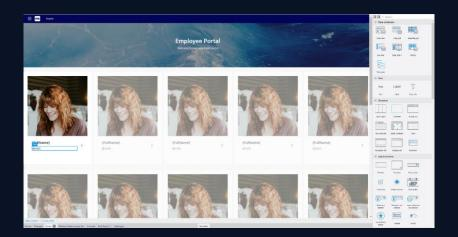
 \leftarrow

Low-code approach to UI

- Visually build custom UIs for any User Experience
- Full WYSIWG editor
- Leverage security models to provide unique experiences for individual users whilst reusing page components
- Extend with HTML & JS to enhance experience

Ensuring Reuse

- Building Blocks and Widgets allow for design reuse across applications
- Teams can build full Design Systems to ensure design best practices
- Designs can be layered to provide design hierarchy
- Snippets encourage sharing common content on multiple pages



Visual Code (Pages)

	<html></html>
	<head></head>
	<title>Mendix App</title>
	<pre><link href="./stylesheet.css" rel="stylesheet"/></pre>
	<body></body>
	
	<1i>>
	<div class="card"></div>
10	
11	<h2>Full name</h2>
12	<h3>Email Address</h3>
13	
14	
15	<1i>>
16	<div class="card"></div>
17	
18	<h2>Full name</h2>
19	<h3>Email Address</h3>
20	
21	
22	
23	<div class="card"></div>
24	
25	<h2>Full name</h2>
26	<h3>Email Address</h3>
27	
28	
29	
30	
31	

Textual Code (HTML)

Development Extensibility

internal Expose as microflow action Expose as workflow action Information Exposing this Microflow will make it appear in the Toolbox window when editing a microflow, in the category you choose. When this action is used in a microflow, it will show the provided caption and icon. Settings Expose as microflow action Expose as microflow action Category My first module Setters. Icon System.Images.Delete		w properties					
Exposing this Microflow will make it appear in the Toolbox window when editing a microflow, in the category you choose. When this action is used in a microflow, it will show the provided caption and icon. Settings Settings Caption Microflow Category My first module	ieneral	Expose as microflow action	Expose as workflow action				
Expose as microflow action Caption Microflow Category	Exposi	ing this Microflow will make i	t appear in the Toolbox window when edit a microflow, it will show the provided cap	ing a microflow otion and icon.	v, in the categ	jory you	
Caption Microflow Category My first module	Setting	js					
Category My first module	Exp	pose as microflow action					
	Captio	Microflov	1				
Icon System.Images.Delete Select Show	Catego	My first n	odule				
	Icon	System.	nages.Delete		Select	Show	ŝ,
OK Cancel							

 \leftarrow

Low-code logic extensions

Expose Microflow or Nanoflow logic as a native action with icon and description.

Extending the capabilities of the platform and simplifying reuse.



Code logic extensions

Extend the front-end and back-end logic with custom JavaScript/Java actions and leverage existing code packages.


Extending the capabilities of the platform and simplifying reuse.



Front-end extensions

Extend the front-end with pluggable widgets and custom code using React/React Native.

Ensuring a t interface.



</> </> </> </> </> </> </>

Ensuring a truly flexibility user

IDE extensions

Use C#/JS to add advanced extensions/capabilities to the Mendix IDE itself.

Giving developers a full tailored development experience.

Marketplace

 \leftarrow

Fast track development with reusable components available on the Marketplace

- Rich repository of reusable components
- Full Apps, Modules, Connectors, Widgets and themes
- Public and Private marketplaces
- Thousands of components available
- Integrated into Studio Pro
- Get informed of updates to components

m Marketplace	
Search	
nu Get Studio Pro	
Connectors	
関 Widgets	
😤 Modules	
App Services	e de la companya de l
Templates	
Solutions	100
Themes	G
Upload Content +	
Tags	Featured
 loT (201) Native (130) 	Mittan Long
Al-Driven (100)	
Logistics (24)	
Finance (12)	
Show more	SIEMENS
Ratings	Carrier Constants
青青青青 5 stars	3D Visualizer Widget, TeamCarber
★★★★☆ 4 stars & up	This endpoint can be used to update
★★★☆☆ 3 stars & up	an order line. Only the lines that belong to an order
東東市市市 2 stars & up	
	A second prove the second s
	New in IOT
	MQTT
	MQTT Client Widget, TeamCenter
	This endpoint can be used to update an order line. Only the lines that belong to an order



0 A 💿

Digital Twin



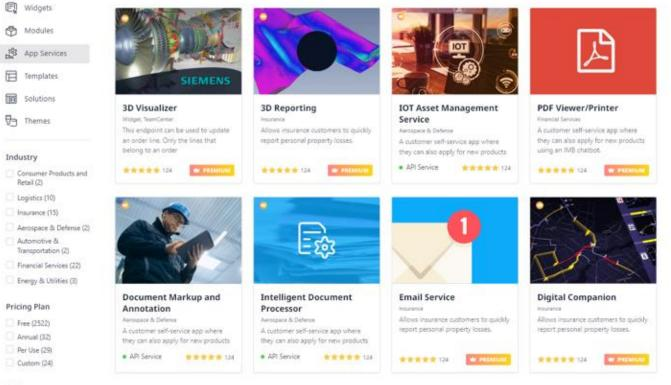
mx Marketplace

Get Studio Pro

🔆 Connectors

Q Search

Use real-time digital mockup tools to detect and resolve design issues using the product's digital twin early in your product lifecycle.



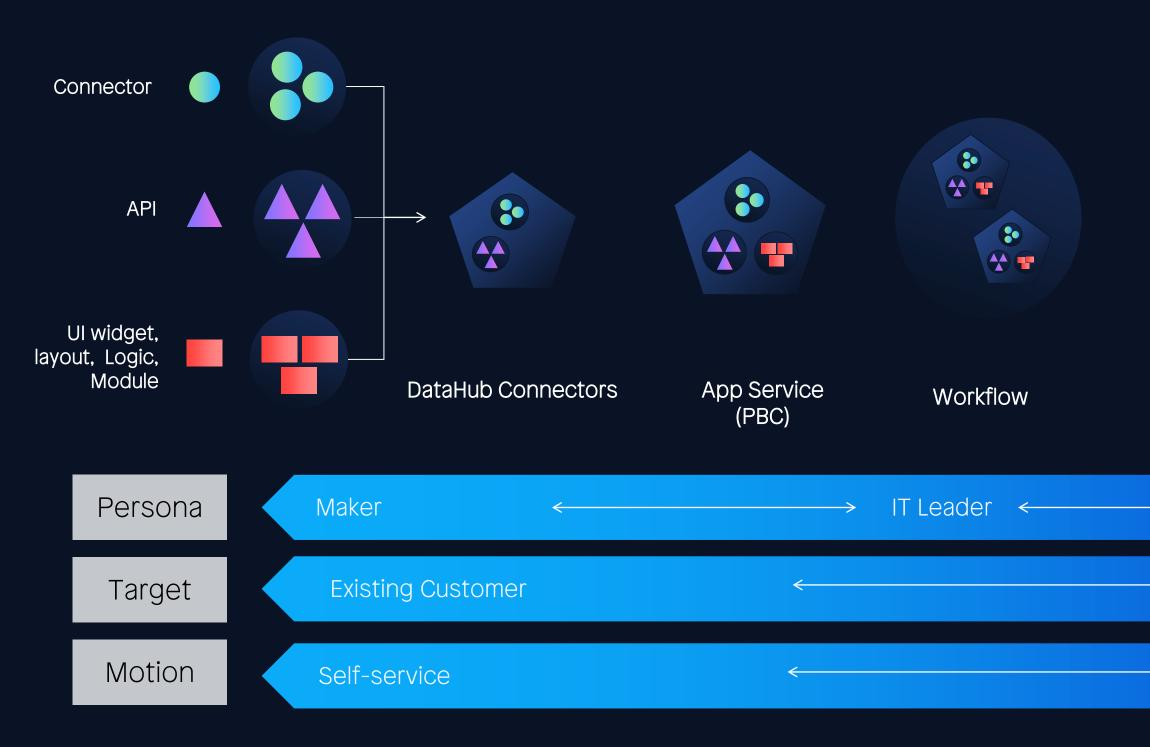
Ratings

****	5 stars
****	4 stars & up
*****	3 stars & up
*****	2 stars & up

Content types in the Marketplace

 \leftarrow

For each Marketplace content type, there's a primary audience and go-to-market approach.





Mendix Software Development Kit

Scripted access to Mendix app models

- Uses NodeJS supporting Typescript and Javascript scripting
- Full access to app model allowing inspection of and modification of apps
- Requires app repository in Mendix Teamserver
- Repository branch support

 \leftarrow

import { MendixPlatformClient } from "mendixplatformsdk"; import { projects, security, domainmodels, enumerations, texts } from 'mendixmodelsdk'; main().catch(console.error); async function main() const client = new MendixPlatformClient(); // Create the app const app = await client.createNewApp("SDKTestApp", {summary: "Test App created using the Mendix SDKs", templateId: " console.log("App created with App ID: " + app.appId); // Open a working copy const workingCopy = await app.createTemporaryWorkingCopy("trunk"); const model = await workingCopy.openModel(); // Create a new module const module = projects.Module.createIn(model.allProjects()[0]); module.name = "SDKModule"; // Set up module security const moduleSecurity = security.ModuleSecurity.createIn(module); const adminRole = security.ModuleRole.createIn(moduleSecurity); adminRole.name = "Admin": const userRole = security.ModuleRole.createIn(moduleSecurity): userRole.name = "User": // Create the module domain mode] const domainModel = domainmodels.DomainModel.createIn(module); const statusEnumeration = enumerations.Enumeration.createIn(module); statusEnumeration.name = "ENUM Status": const statusEnumerationValue1 = enumerations.EnumerationValue.createIn(statusEnumeration); statusEnumerationValue1.name = " New"; const statusEnumerationCaption1 = texts.Text.createInEnumerationValueUnderCaption(statusEnumerationValue1) const statusEnumerationTranslation1 = texts.Translation.create(model); statusEnumerationTranslation1.text = "New"; statusEnumerationTranslation1.languageCode = "en US": statusEnumerationCaption1.translations.push(statusEnumerationTranslation1): const statusEnumerationValue2 = enumerations.EnumerationValue.createIn(statusEnumeration); statusEnumerationValue2.name = "Hold"; const statusEnumerationCaption2 = texts.Text.createInEnumerationValueUnderCaption(statusEnumerationValue2); const statusEnumerationTranslation2 = texts.Translation.create(model); statusEnumerationTranslation2.text = "On Hold"; statusEnumerationTranslation2.languageCode = "en_US" statusEnumerationCaption2.translations.push(statusEnumerationTranslation2): const statusEnumerationValue3 = enumerations.EnumerationValue.createIn(statusEnumeration); statusEnumerationValue3.name = "Progress"; const statusEnumerationCaption3 = texts.Text.createInEnumerationValueUnderCaption(statusEnumerationValue3) const statusEnumerationTranslation3 = texts.Translation.create(model); statusEnumerationTranslation3.text = "In Progress"; statusEnumerationTranslation3.languageCode = "en US": statusEnumerationCaption3.translations.push(statusEnumerationTranslation3): const statusEnumerationValue4 = enumerations.EnumerationValue.createIn(statusEnumeration); statusEnumerationValue4.name = "Completed"; const statusEnumerationCaption4 = texts.Text.createInEnumerationValueUnderCaption(statusEnumerationValue4); const statusEnumerationTranslation4 = texts.Translation.create(model); statusEnumerationTranslation4.languageCode = "en_US"; statusEnumerationCaption4.translations.push(statusEnumerationTranslation4); const orderLineEntity = domainmodels.Entity.createIn(domainModel); orderLineEntity.name = "OrderLine" orderLineEntity.location = { x: 100, y: 100}; orderLineEntity.documentation = "The Order Line entity created using the Model SDK";

Integration Mendix Connect

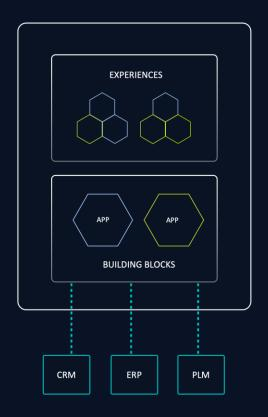
 \leftarrow

salesforce

Ś



MENDIX CONNECT FOR EVERY STAGE IN YOUR JOURNEY

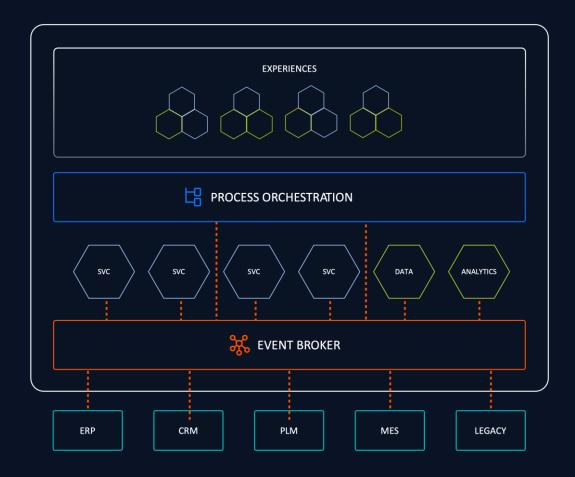


Straightforward Apps

REST Connector Database Connector Email Connector Data Importer Excel Connector AWS Connector Suite BAPI

Microservice Landscape

External Entities Catalog API Governance



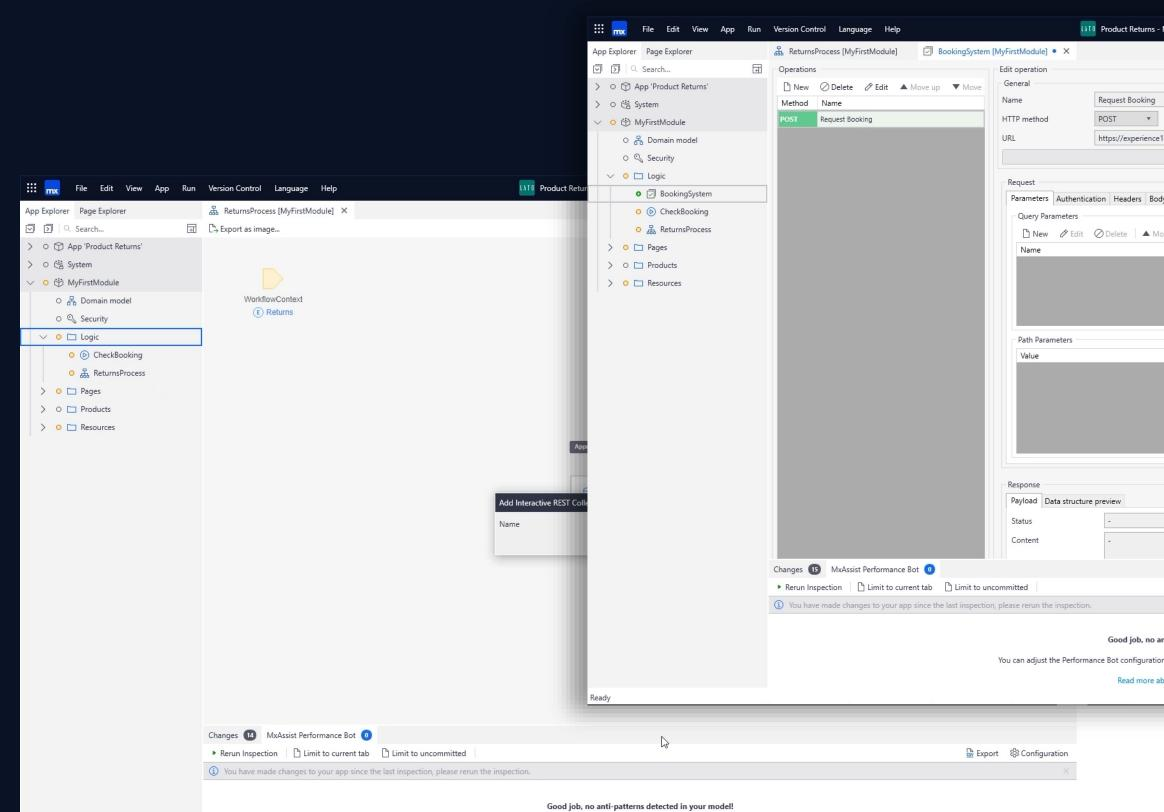
Event Driven Architecture

Business Events Event Broker MQTT Connector

🗰 ኲ File Edit View App Run	Version Control Language Help	LITI Product Returns - Mx 10 Launch (Main line ('main'), Git) - 10.0.0	🕨 📕 Publish 🖵 View App	- 🕄 х в – 🛞 д 🖓 –
App Explorer Page Explorer				Properties Toolbox
· · · · · · · · · · · · · · · · · · ·				
> 💮 App 'Product Returns'				No tools available
> 😤 System				
✓ ☺️ MyFirstModule				
뮵 Domain model				
(g) Settings				
V 🗀 Logic]	Connect to Database X		
		Connect directly to an external database, then query it to get the data you need.		
> 🗀 Resources		Name * Timetable		
> 👸 PDFGen		Database Type *		
> 👸 StylingControls				
		Microsoft SQL MySQL Oracle PostgreSQL		
		Don't see the database type you need? Let us know.		
		Use connection details Use connection string		
		Host * mx-mssql-db-1.cro6bmpkrv5q.us-east-1.rds.amazonaws.com		
		Port * 1433		
		Database Name * Timetable		
		User Name * MxAdmin		
		Password * ······		
		The connection details are stored in 3 constants: DBUsername, DBPassword and DBSource. Avoid storing sensitive data like passwords in your version control system.		
		Connection Successful		
		Test Connection Save Cancel		
	Stories Changes Best Practice Bot 🧿			
	This app is r	ot connected to the Mendix Platform online services. Use the menu item 'Version Control > Upload to Version Control Server' to start using Mendix Platform feature	res.	
Ready				English, United States (default)

 \leftarrow

Database Connector



You can adjust the Performance Bot configuration to find more anti-patterns and improve the performance of your app.

 \leftarrow

REST Connector

Mx 10 Launch (Main line ('main'), Git) - 10	0.0.0	🕨 📕 Pu	blish 📃		- G	🌒 ਸ		đ	×
				•	Data Hub	Properties	Toolbox	Connector	r
						No tool	s available		
			Edit						
104-accp.mendixcloud.com/rest/repairserv	ice/v2/raiserepair/		Edit						
Send			Preview						
dy Variables									
ove up 🔻 Move down	Value								
	ß								
	~//								
]					
		🗟 Export	စို့ Config	juration					

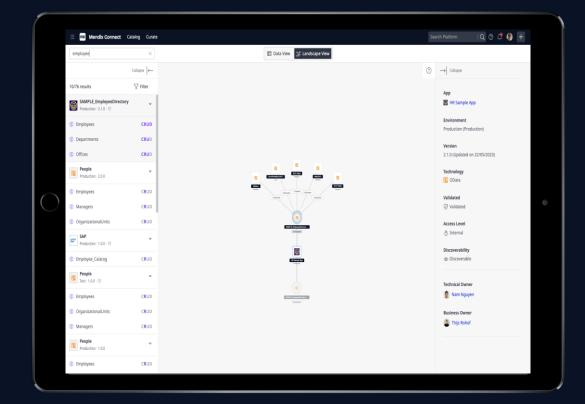
Good job, no anti-patterns detected in your model!

You can adjust the Performance Bot configuration to find more anti-patterns and improve the performance of your app.

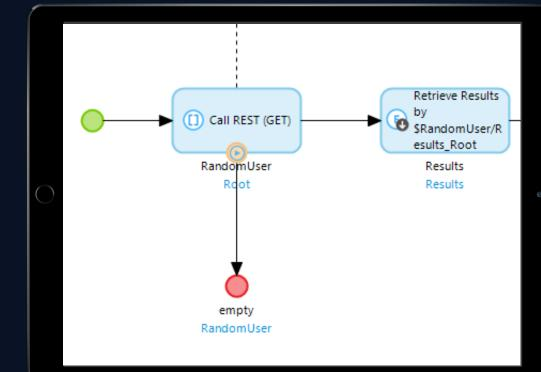
Read more about MxAssist Performance Bot. 🖸

English, United States (default) ^ = = English, United States (default)

Integration: The Mendix Way



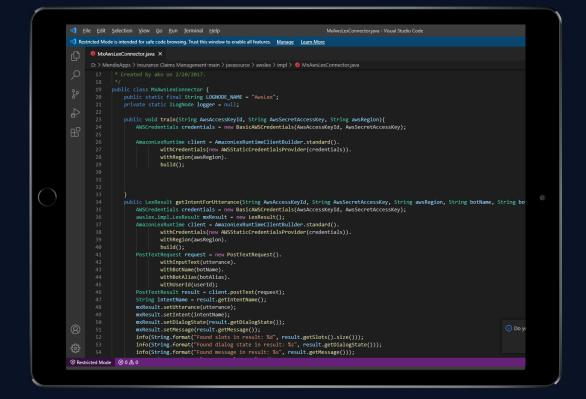
 \leftarrow



No Code Mendix Connect

Low Code Actions / Connectors

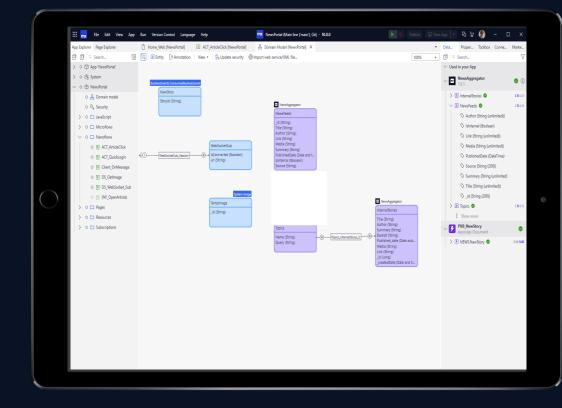
Code Java & JavaScript



Mendix Connect External Entities

iii ma Mendix Connect		🖽 Data Wew 🔀 Landscape View	Search Platform Q 💿 🚅 🌒 🕂
employee	٩	e bata view 25 Landscape view	
	Collapse	Data Source	
10/76 results SAMPLE_EmployeeDirecto Production · 2.1.0 ·	⊽ Filter		App HR Sample App
(i) Employees	CRUD	39 cannetions	Environment Production (Production)
 Departments Offices 	CRUD	No description provided.	Version 2.1.0 (Updated on 22/05/2023)
People Production - 2.0.0	~	Authentication Accorptous	Technology
 Employees Managers 	CRUD	≪ Share ⊥ Download Contract d ² Copy URI	Validated
OrganizationalUnits	CRUD	Datasets (3)	Access Level 중 Internal
Production - 1.0.0 - 😔	×	✓ (E) Employees CRUD o ^P Copy URI	Discoverability
Employee_Calatog	CRUD	Attributes (9) Associations (2) Capabilities	Discoverable
People Test - 1.0.0 - 💬	×	Search Attribute	Technical Owner
Employees	CRUD	Name Type Description	
 OrganizationalUnits Managers 	CRUD	city String	Business Owner
People Production - 1.0.0	~	country String	
③ Employees	CRUD	email String	

 \leftarrow




Find & Understand Mendix Connect Catalog

Use & Share External Entities & BI Access

Manage & Observe Curation & Dependency Tools

III Mendix Connect C	italog Curate			Search Platform	। 🔍 🕐 📫 🌒 🕂
employee	×	Data View 🧏 Landscape View			
	Collapse $\mid \leftarrow$		0	\rightarrow Collapse	
10/76 results	∀ Filter			Арр	
SAMPLE_EmployeeDirectory Production - 2.1.0 · 💿	×			📕 HR Sample Ap	P
Employees	CRUD			Environment Production (Produ	ction)
(i) Departments	CRUD				
() Offices	CRUD			Version 2.1.0 (Updated or	22/05/2023)
People Production - 2.0.0	~			Technology	
Employees	CRUD	 Sheen Sheen House			
I Managers	CRUD			Validated	
ionalUnits	CRUD	SAFE 2. Progenitions		Access Level	
SAP Production - 1.0.0 - 😳	~	(Mint)		🖰 Internal	
Employee_Calatog	CRUD	EXCENTION		Discoverability	
People Test · 1.0.0 · 😔	~			Technical Owner	
() Employees	CRUD	Billing Sequence		👷 Nam Nguyer	
OrganizationalUnits	CRUD	() hears		Business Owner	
Managers	CRUD			Thijs Rohof	
People Production - 1.0.0	~				
① Employees	CRUD				



 \leftarrow

External Entities

			Inte	egratio	on Properties	Toolbox	Connecto	or
	nch-Mx10, Git) - 10.0.0	▶ ■ Publish 🖵	\geq	Q	*		×	∇
gue] 🗄 M	lodel_Export [Catalogue]	B Model_Import [Catalogue]	~	LATO	Product Invent Production · 1.0		í	^
	create new object	Model Details (String) ExteriorColour (String) Wheels (String) Range (String) RangeNumber (Decimal) TopSpeed (Decimal) RechargeTime (Decimal) Price (Decimal) Decimal)		~ [Parts ID Title Description ReleaseDat Dimension Show details 	te	CRUD	
		PriceHP (Decimal) BikeType (String) Name (String) DeleteAfterDownload (B Contents (Binary) Size (Integer)	>	(All the countrie Production · 1.0		í	
			>	SAP	SAP Production · 1.0	.0 ·	í	
91		0* ModelInstance	>		People Production · 2.0	.0	í	
mal)	create new object	ModelID (String) TripCount (Integer) AverageSpeed (Decimal)	~		CustomerApi Production · 1.1	.0 ·	í	
cimal) Deci enan ceSt ce (E (Boo		MinTirePressure (Decimal AveBattPercentage (Deci. BikeAge (Integer) DaysSinceLastMaintenan. PredictedMaintenance (S.			 ContactHistory ContactHis ID ContactHis Date 	story_Cus	C R U D	
nd Results 1					Summary			
					🏷 Notes			

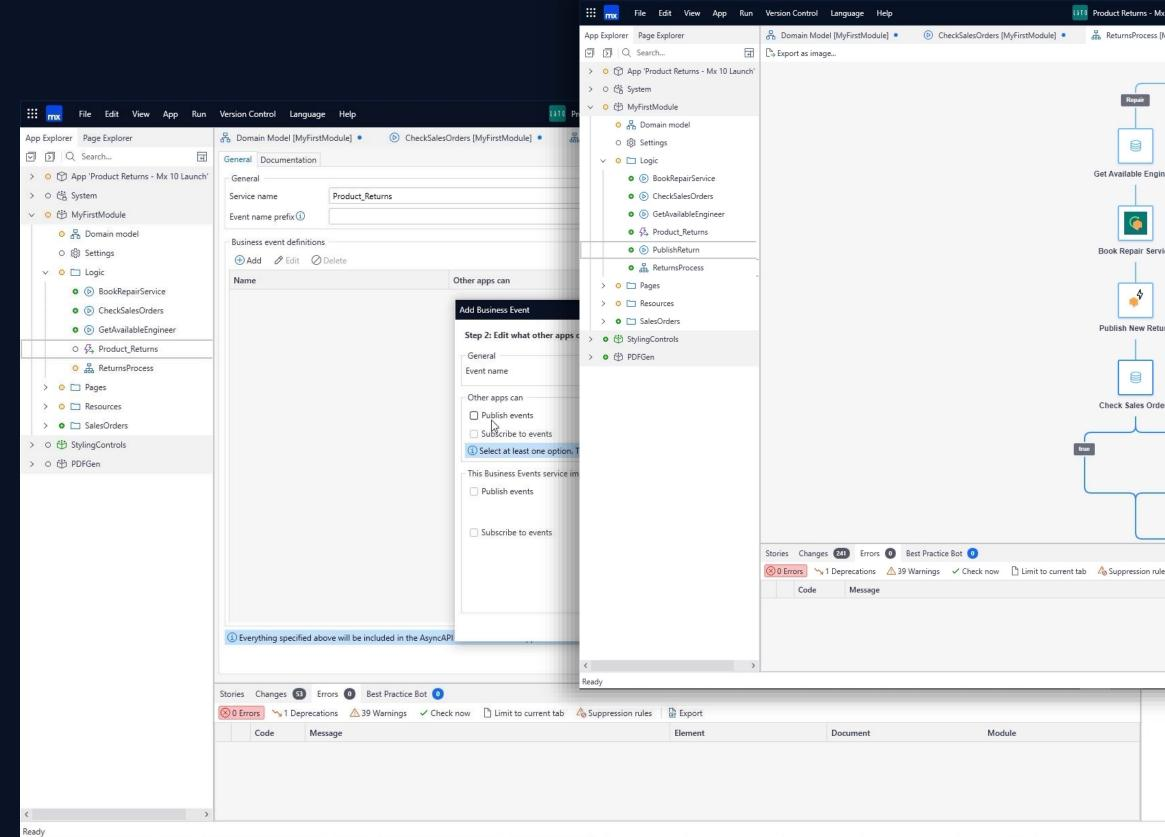
Mendix Connect - Business Events

Low-code approach to event propagation

• Features built into Studio Pro

- Generate Business Events from Publisher App
- Receiving App subscribes to Events
- Events Queued for delivery
- App can publish and subscribe to Events as required
- Uses an Apache Kafka-based broker in the background
- Public Cloud Mendix-supplied broker or Bring-Your-Own

Existing_business_ev	ent_service [Module] ×			
General Service name	Business_event_service			
All business events de	fined in the service	Details of business ev	vent	
Name	This app can	Name	Т	уре
BEEvent	Publish, Subscribe			Be-import AsyncAPI Document
Business events used in	this app			
Publish		Subscribe		
🕂 Add 🧷 Edit 🚫 I	Delete	🕂 Add 🧷 Edit 🛇	Delete	
Name	Entity	Name	Entity	Handler microflow



 \leftarrow

Business Events

- Mx 10 Launch (Main line ('main'), Git) - 10.0.0			> 🔳 Publish			ह 🌒 ਸ਼	- 0	×
								^
ess [MyFirstModule] • × 弦 Product_Returns [N	1yFirstModule] 🧕 🧕	PublishReturn [MyFirstN				Toolbox Dat	a Hub	
			100	% •				
					✓ General			
Replace					Ð	5	4	
					Annotation	Decision	Parallel sp	lit
ingineer					Jump	Wait for notification		
-					✓ User tas			
					0	<u> </u>		
Service					User task	Multi-user ta	ask	
					∨ System	actions		
P/2								
Return					Call microflow	Call workflo	, w	
					∨ Commu	nication		
Orders					A Co	•		
					Call Repair System	Publish Ne Return	w	
					✓ Repair C	Center		
false					\bigcirc			
					Book Repair Service			
					✓ Mendix	Connect		
				-				
n rules 🛛 🗟 Export					Check Sales	Get Availab	le	
Element	Document	Mod	ula.		Orders	Engineer		
Element	Document	Mod	це					
						English, Unite	ed States (defaul	_

CI/CD

 \leftarrow

Customisable development pipeline management

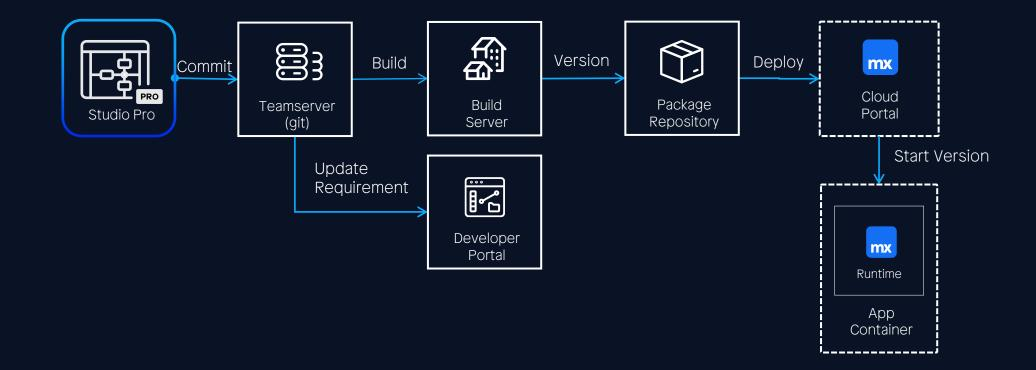
mx mendix A Siemens Business

Mendix Low Code CI/CD

The simplest and easiest way to get started with Low-Code Development.

- One-Click Deployment
- Cloud Services for:
 - Release Management
 - Package storage
 - Staging

- Version Control
- CI/CD



Choose how you CI/CD

 \leftarrow

Your Pipeline + Mendix Platform

- Build your own process around our services
- Open APIs to interact with Mendix Platform
- Easily connect to our version control

Your Pipeline + Infrastructure

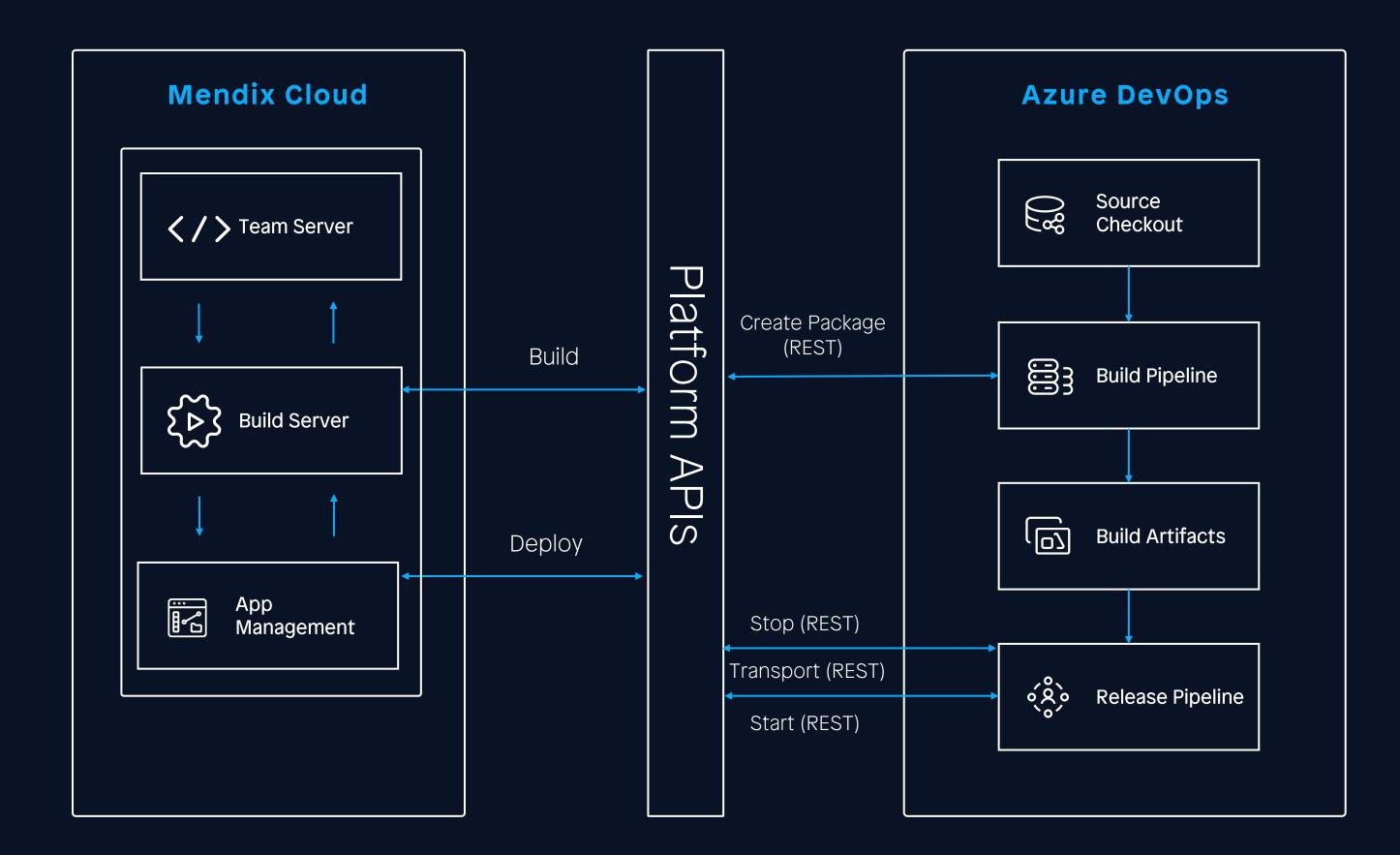
- Documented examples on how to use popular toolchains
- Deploy to your choice of infrastructure
- Leverage your Version Control

Azure DevOps 🕹 Bamboo

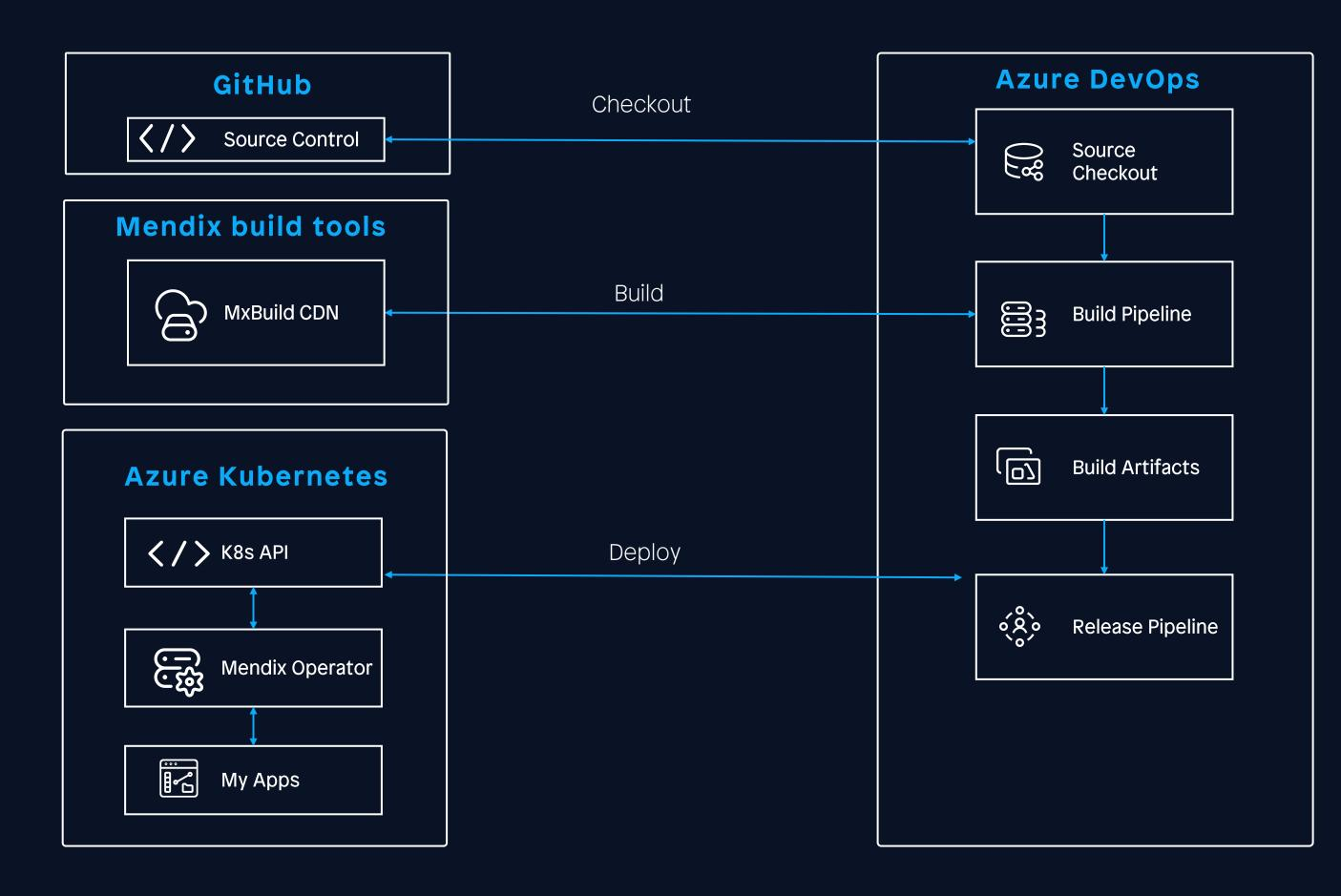




Example Architecture – Mendix Cloud, Team Server & Azure DevOps



Example Architecture - Mendix for Private Cloud, GitHub & Azure DevOps



Testing

 \leftarrow

mx mendix A Siemens Business

Flavours of Testing

 \leftarrow





Performance

Unit Testing

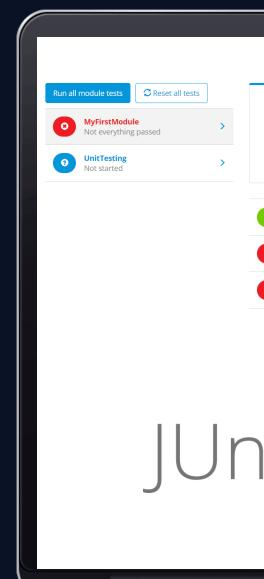
 \leftarrow

Low-code approach to Unit Testing

- Build tests using Microflows
- Dedicated UI to see passed/failed tests
- Connect into CI/CD pipeline
- Available via the Marketplace

Build your own with our Open API

- Leverage Java and JUnit to build your own tests
- All model artifacts available using the Java runtime APIs

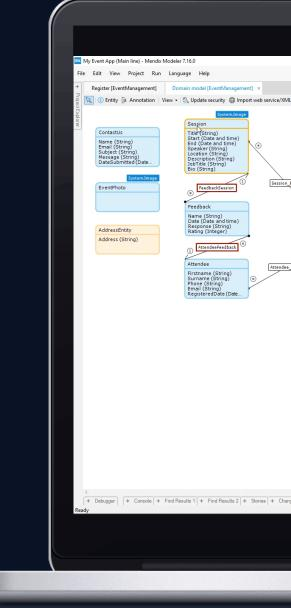


MyFirstModule 2 of 3 tests did not pass Run module tests Label{eq:sectropy}	Rollback microflow tests after execution Last run was at 11:29 AM, 26 September 2019	
MyFirstModule.Test_AutoRollback Completed test in 47 milliseconds		Run test Details
MyFirstModule.Test_ThisTestIsSuppose Completed test in 2 milliseconds	edToFailToCheckExceptionRendering	Run test Details
MyFirstModule.UT_ThisTestIsSupposed Completed test in 2 milliseconds	lToFailToCheckExceptionRendering_2	Run test Details
nit 6	+	

Quality Testing - Consistency Checking

Ensuring Consistency

- Mendix typically performs 10–20 times more consistency checks than compilers check in traditional programming platforms.
- Consistency checks are divided into errors, warnings and deprecations.
- You cannot run an application that contains any error consistency checks.
- Checks will be performed to ensure:
 - Navigation
 - Security
 - Logic
 - Version support



					- 0	×
	▶ Run Locally +	View -			🌐 🖓 🙀 simon.black@men	
						- +
IL file					@ Zoom 100%	• Properti
Event U V SiartDate (Date and L.						+ Properties + Cannoclar
nges (0) + Variables + Breakpoints + Errors	(0)					> ~
)
			1			

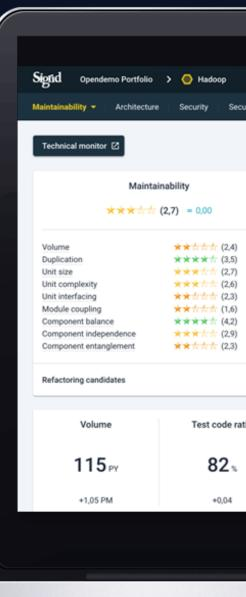
Quality & Security Management (QSM)

Run static analysis on your application models to ensure maximum maintainability, security and reusability.

- QSM software gives continuous insight in code quality & security, on both a portfolio, and system level.
- Daily 1-5 stars rating of applications maintainability

 \leftarrow

- Applications are benchmarked against thousands of software projects
- Provides continuous security insights for clients with full portfolio scanning, deep dive analysis and guidance to fix. All in one platform.



515

						٠	0 Q	e
rity (Legacy)	Open-source health	Findings explorer	•× • •		Fel	b 9, 2022 - Mar 1	0, 2022	Ē
					5 analyse Showing changes be	s selected • 23 an tween Feb 4, 20		
		Color Maintainability 👻	Volume • Annotation		Treemap 👻 🛓	Export 👻	را Expand	
= 0,00 = 0,00 = 0,00 = 0,00 = 0,00 = 0,00	hadoop	-yarn-project	hadoop-hdf	s-project	hadoop-comm	on-project	hadoop-ma	
= 0,00 = 0,00 = 0,00					hadoop-l	icols		
>	🛢 1 star 💼 2 stars 🍵 3	istars 🛢 4 stars 🛢 5 st	ars				hadoop-c	_
,		Churn			Most change	d components		
	Added	Changed	Removed	hadoop-hdf	s-project	+0,47 PN	4 = 0,00	*
	690 LOC	122 LOC	109 LOC	hadoop-con	nmon-project	+0,32 PN	4 = 0,00	*
	070 000	t de la 1979	02.00	dev-support		+0,12 PN		
	Delta quality		>	hadoop-too		+0,11 PN		
	Pena quanty		,	hadoop-yan	Hproject	+0,03 PN	4 - 0,00	×

Functional Testing - Frameworks



 \leftarrow

Web Testing

Web Apps are optimized to work with the Selenium testing framework.



Testing Platforms

Leverage testing platforms such as BrowserStack, SauceLabs and many others



Native Mobile Testing

Mendix Native Apps are optimized to work with the Appium testing framework.

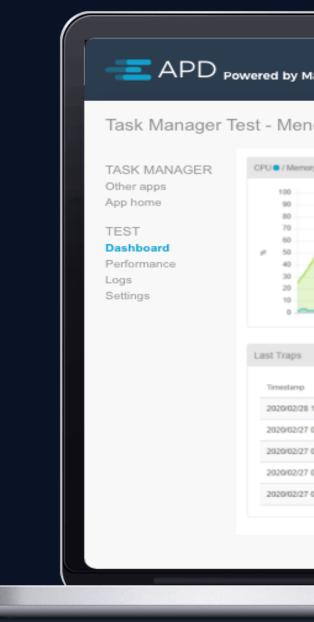


3/18/2024 56

Performance Testing - Application Performance Diagnostics (APD)

Application Performance Diagnostics (APD) is a cloud service optimized for the Mendix apps. It provides deep analytics about the performance Mendix Apps.

- Teams can analyze the performance of the Mendix built applications
- APD analyzes all activities in the application, including underlying functions and user behaviour.
- Simulate load and evaluate the application against performance requirements





	٥		
y Mansyste	ms		Q
endix Cl	oud/Dashboard		
emory 😑	Auto Refresh On	Microflow actions	Auto Refresh On
M	MMM	160 140 120 100 60 40 20 0	
75		Last Logs	
mp	Trap	Timestamp	Log message
2/28 10:45	404 - file not found for file: img/sele	2020/02/28 11:01	Before commit on task greet in Bra
2/27 04:45	404 - file not found for file: img/sele	2020/02/28 11:01	Before commit on task Random Ta
2/27 03:45	404 - file not found for file: img/sele	2020/02/28 11:01	Before commit on task Random Ta
2/27 02:45	404 - file not found for file: img/sele	2020/02/28 11:01	Start microflow
27 01:45	404 - file not found for file: img/sele	2020/02/28 11:01	Before commit on task disagree in

Mendix Assist: Best Practice Bot

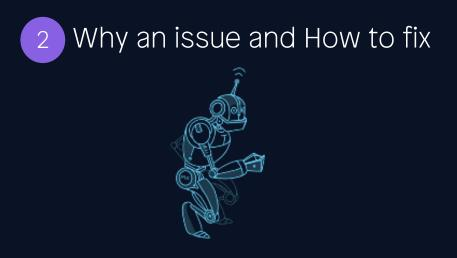
An AI Driven virtual co-developer that assists you in improving the performance of your app by inspecting your app project model against Mendix development best practices in realtime.



Detect and Pinpoint



Detection Assist




Recommendation Assist

Built using:

 \leftarrow

Statistical Analysis of the tens of thousands of Mendix models to find common anti-patterns & Development best practices of Mendix Expert Services





Auto-fix Assist

Deployment

 \leftarrow

Finally realizing your Multi-Cloud Deployment ambitions





Cloud Native By Default

Run cost effectively and efficiently


• Minimize compute spend

 \leftarrow

• Auto-scaling to respond to user load

Ensure safety, security, and reliability

- Maximize uptime with resilient architecture
- Secure application runtime







Multi-Cloud Portability

 \leftarrow

Build once, deploy anywhere

- Cloud portable out of the box
- Leverage existing investment
- (Virtual) Private Cloud or On-Premises

Future proof deployment strategy

- Deploy where you need to today
- Migrate without expensive rearchitecting





Pivotal









Mendix Cloud: Key features

- Ops Dashboard
- Provisioning
- Configuration
- Staging

 \leftarrow

- Backups
- Monitoring & Alerting
- Remote debugging
- Log management
- Full API support for CI/CD integration
- Flexible environments
- Choice of regions
- External Monitoring integration

				Edit in Studio Pro
		Acceptance	•	
xsso-api/ 🔵 odata-doc/				



🚾 Edit in Studio Pro

Environments										
Deploy Custom Domains Access Restriction Profiles Permissions Services										
Deployment Packag	je Repository									
Create Package Fron	n Teamserver Upload	Delete								
Deployment Package	1	Version	Date	V	Uploaded By	Expiry	date			
🤣 fix-branch-9.19.0	0-1.0.1.84a65202.mda	1.0.1.84a65202	Fri, 19 May 2023		Adrian Preston				Details	Deploy
🥏 main-2.0.0.7ae5	2168.mda	2.0.0.7ae52168	Thu, 18 May 2023		Adrian Preston				Details	Deploy
🤣 main-2.0.0.107e	0d72.mda	2.0.0.107e0d72	Mon, 15 May 2023		Adrian Preston				Details	Deploy
1 2 3 +										
Environments							-	Setup Stu	dio Pro Deploy	yment
Acceptance Name: main-2.0.0.7ae52168.mda Version: 2.0.0.7ae52168 Runtime: 10.00.5394 https://newsaggregator-accp.mendixcloud.com						Details				
Production Name: fix-branch-9.19.0-1.0.1.84a65202.mda Version: 1.0.1.84a65202 Runtime: 9.19.0.55544 https://newsaggregator.mendixcloud.com									Details	
Activity									Download t	
Activity Date \blacksquare										
Production' was started by Adrian Preston.						tish Summer ⁻	Time			
C Version '1.0.1.84a65202' was transported to 'Production' by Adrian Preston.						Fri, 19 May 2023 11:50:09 British Summer Time				Time
P Access to Monitoring was granted for Service Evangelists to environment 'Production' by Adrian Preston.						Fri, 19 May 2023 11:19:03 British Summer Time				
API Rights were granted for Service Evangelists to environment 'Production' by Adrian Preston. Fri, 19 May 2023 11:19:02 British Summer Time										
P Receive Alerts were granted for Service Evangelists to environment 'Production' by Adrian Preston. Fri, 19 May 2023 11:19:01 British Summer Time										

Mendix Cloud: Enterprise grade quality

Fully HA

 \leftarrow

- SLA: 99,95%
- Actual: 99,99%

Certified

- ISAE Type 2 / SOC 1 / SOC 2 certified
- ISO 27001:2013 certified

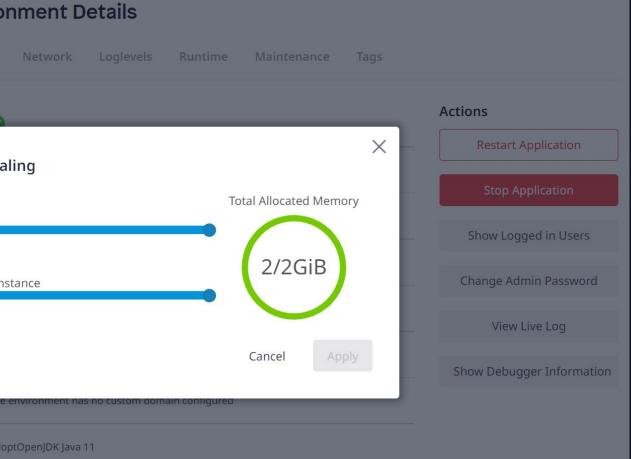
Pen tested against

- OWASP
- ISSAF
- OSSTMM

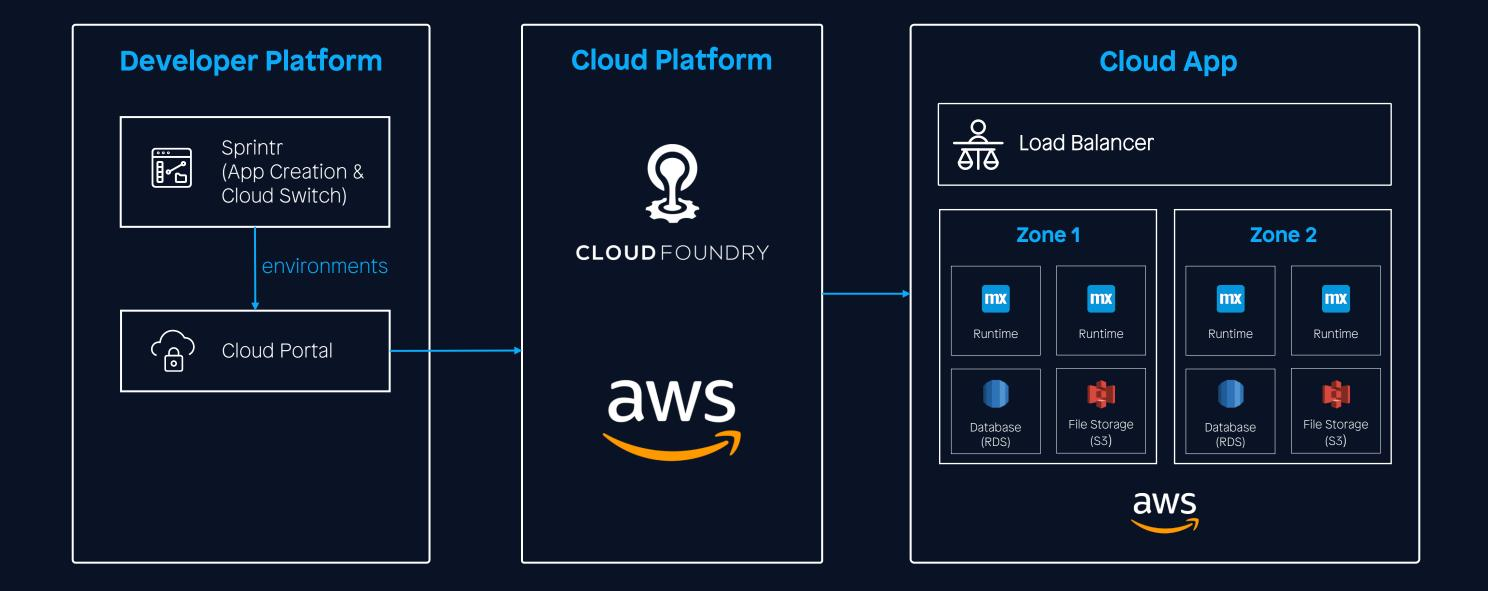
Access Management

- White listing
- Client Certificate control
- Custom Headers

Accepta	ance Enviro
General	Model Options
Status	
Running sinc	Change Sca
Name	Instances
Url	1 / 1 Memory per in
Project ID	2/2
Environment	
Custom doma	ins ine
Java Version	Add



Mendix Public Cloud - Architecture



Multi-cloud - Single Experience

Capabilities

 \leftarrow

- 1-click deploy to Mendix Cloud, SAP Cloud Platform, IBM Cloud and other Cloud Foundryor Docker/Kubernetes-based (virtual private) clouds
- Cloud portability of application workloads to cloud of choice
- Environment configurations options

Benefits


- Freedom of choice to deploy in customer's cloud of preference
- No cloud lock-in
- Choose how each app is deployed

Cloud Settings

Select on which cloud platform you want to deploy your app. You can always switch to a different platform at a later time. The Mendix Cloud is always available to you to deploy to. Depending on your license you will be able to deploy your app as either a Free or a Premium App. If you select one of the other cloud platforms, you may need to provide your credentials for that provider

Select your Cloud

Deploy using the Mendix Cloud



You are using a Mendix Free App

Upgrade to a premium deployment environment to take advantage of the full capabilities of the Mendix Platform. Read about all the capabilities Mendix has to offer here



Mendix Cloud for Government


Capabilities


 \leftarrow


- Automate complex business processes, workflows, and case management to improve operational efficiency
- Build mobile and web applications that provide rich user experiences
- Modernise enterprise applications within weeks compared to months

Benefits

- Optimised for federal government agencies to develop apps securely hosted on AWS GovCloud
- Mendix on the FedRAMP Marketplace
- Support from Siemens Government Technologies







Mendix Multi-Cloud Options

Connected







 \leftarrow

Mx for Private Cloud









Disconnected



Mx for Private Cloud



On-Premises



SAP BTP



Server-based / Edge



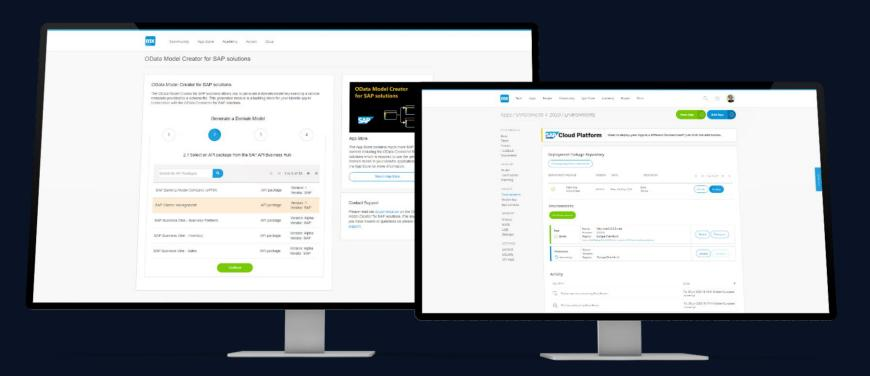
SAP Rapid Application Development by Mendix

Mendix is the only low-code platform that is an SAP Solution Extension:

- Integrated Deployment Process supporting the entire Application Lifecycle
- Runs on SAP Cloud Platform with 1-click
- Offers deep and rich integration with SAP products and services
- SAP Hana DB support

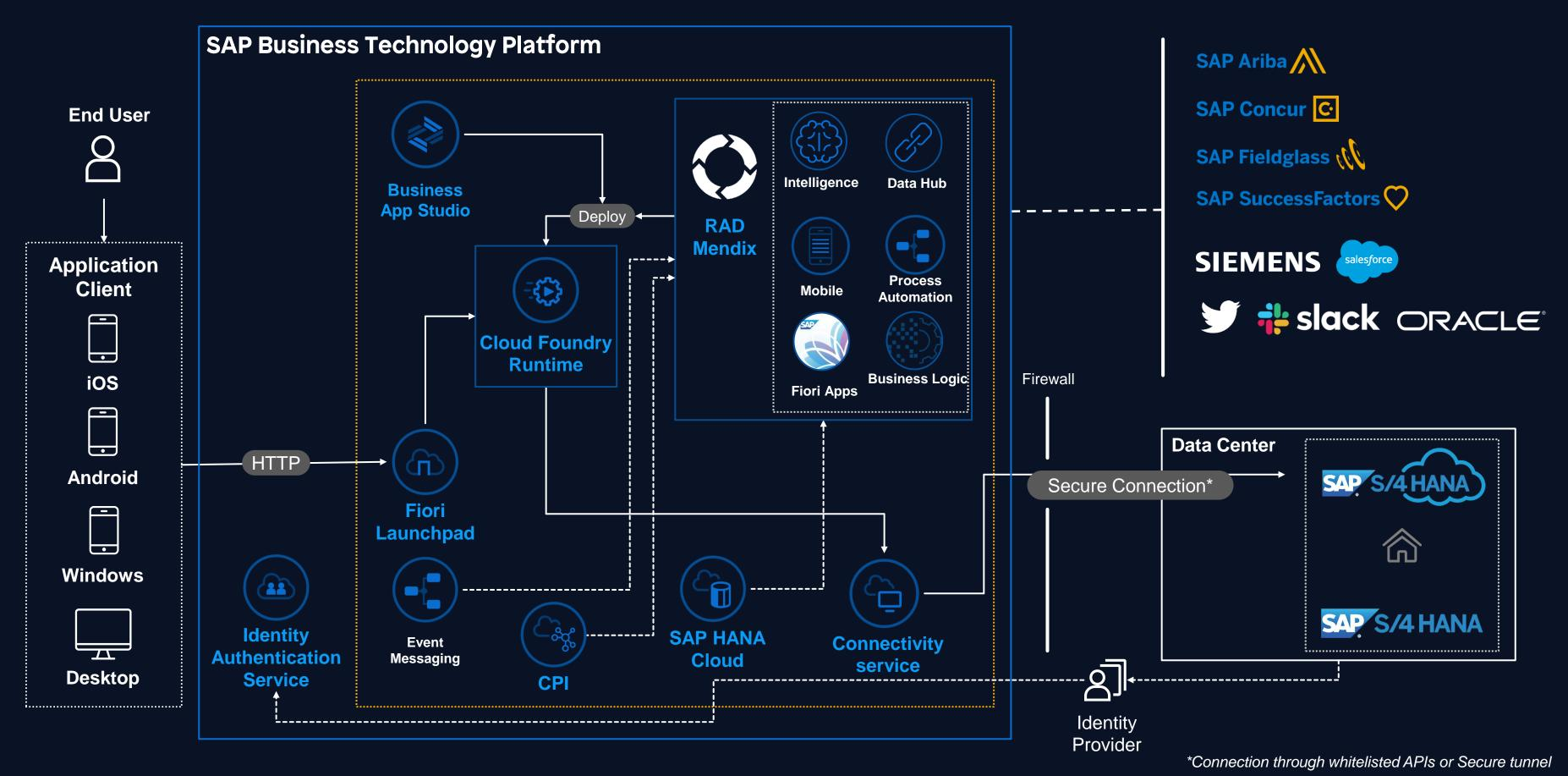
 \leftarrow

- Joint development roadmap
- Reseller agreement to simplify buying process
- Leverage SAP Fiori Design System
- Is Open, Extensible and Secure on all levels



SAP[®] Solution Extension

SAP Rapid Application Development by Mendix Architecture



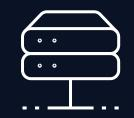
Mendix for Private Cloud



 \leftarrow

Only Low-code Application Platform on Kubernetes

- Low-Code/Ops Application
 Lifecycle Management
- Developers build and deploy without Kubernetes expertise
- Simple One-Click Deployment



Direct access to Private Cloud infrastructure

- Control database, storage, and infrastructure
- Observable logs and metrics
- Manage cluster constraints and events

Private Cloud - Architecture

Mx Kubernetes Operator

 \leftarrow

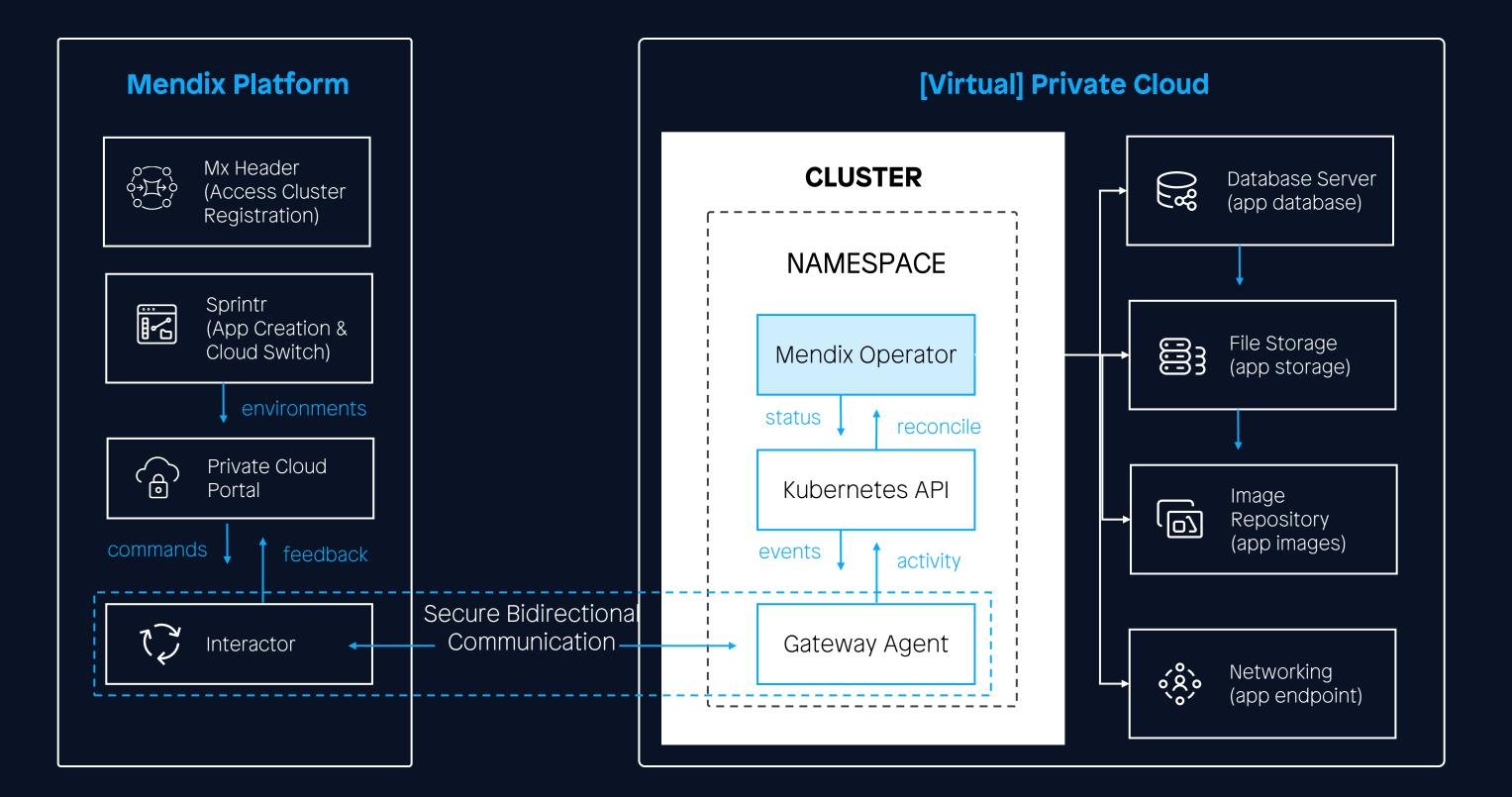
Automated App Lifecycle: build, deploy and provision the database and file storage per app

Interactor / Gateway Agent

Secure connection from private network to Mendix network

Private Cloud Portal

Mendix Deployment portal and Cluster registration portal



Mendix China Cloud: Key features



 \leftarrow

Tencent Cloud



A dedicated platform & cloud for mainland China

The Mendix China Cloud offers a complete platform & deployment facility from within mainland China. No datatransfers abroad or outside dependencies to ensure privacy and compliance.

A robust and reliable laaS partner

To offer cloud services in China, Mendix has partnered with Tencent Cloud, a globally leading technology firm that is the premier domestic laaS provider in China.

A secure and private deployment facility

Mendix China Cloud uses proprietary Mendix for Private Cloud technology to keep customer workloads private and secure. Each customer or tenant is provisioned its own separate deployment facility.



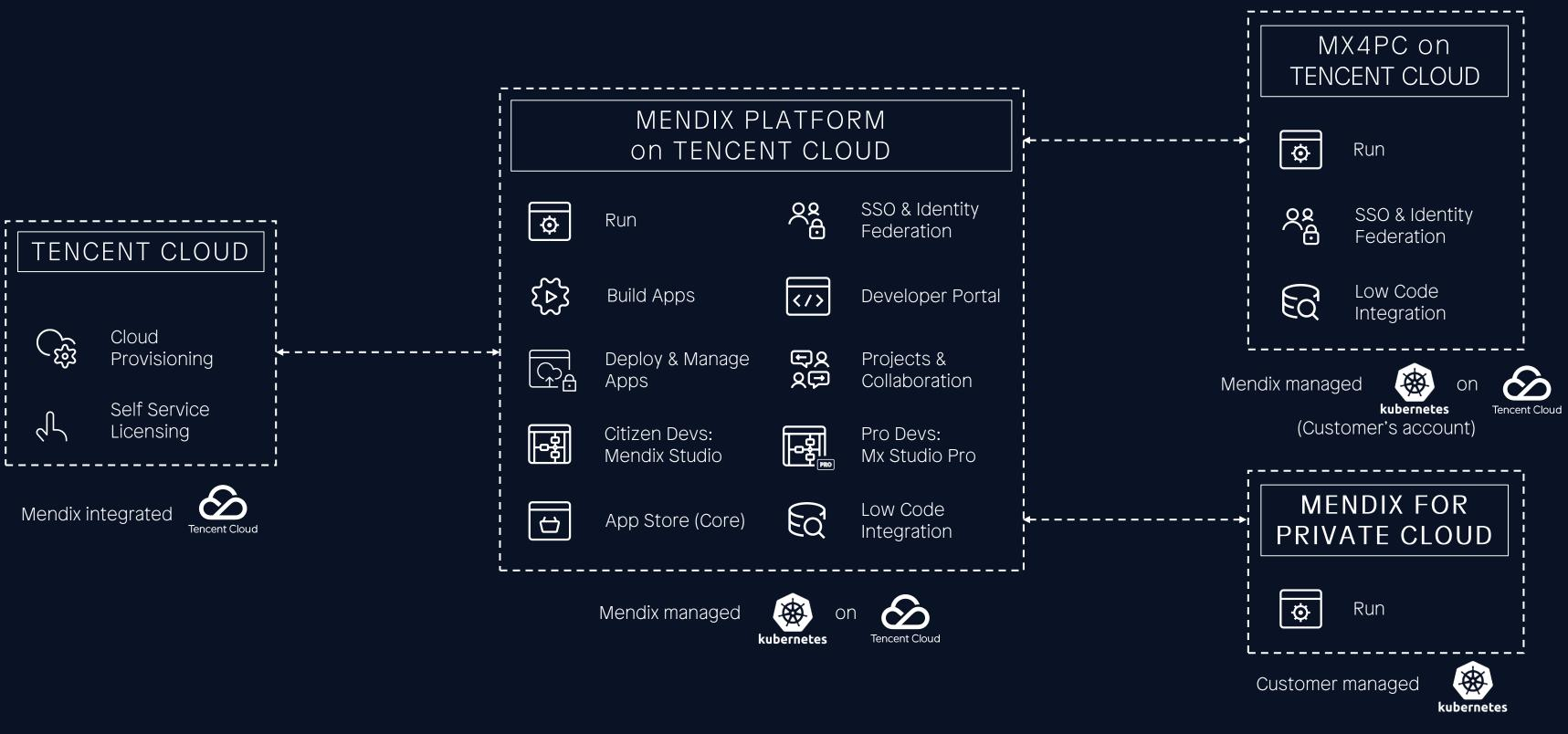
Easy self-service for licenses and resources

With integrations into Tencent Cloud, easily purchase Mendix licenses, and upgrade or purchase additional laaS resources through selfservice. No wait queues or tickets, simply click and go.

Mendix China Cloud

 \leftarrow

Capabilities Landscape CQ4 2021 End State – Mendix on Tencent





Monitoring

 \leftarrow

Monitor performance and data usage

mx mendix A Siemens Busines

Open Telemetry

Micrometer

 \leftarrow

The Mendix Runtime environment leverages Micrometer, a vendor-neutral interface for metrics. This ensures that application developers can build and access metrics from their apps in variety of protocols and systems.







Monitoring tools

Mendix Monitoring (Out of the box)

• Alerting

 \leftarrow

- Logging (Live & Historical)
- Trend Graphs

Leverage your own

- Uses open protocols to make connecting easy
- Ability to add custom metrics if required
- Custom alerting and dashboards













App Usage Analytics


 \leftarrow

Mendix (Out of the box)

- User access monitoring
- Marketplace components for custom usage analytics

Leverage your own

- Dedicated connectors on Marketplace
- Leverage A/B testing tools
- Ability to embed any JavaScript library used for activity monitoring.



App Insights

 \leftarrow

Hearing the voice of your users

mx mendix A Siemens Business

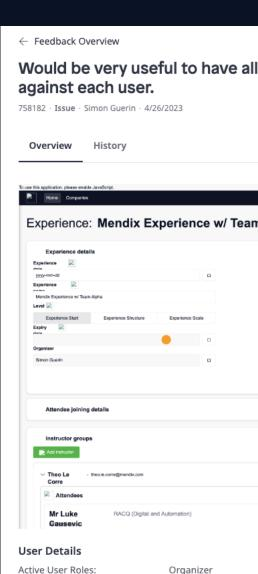
Feedback Management

The Mendix Platform provides development teams with the following advanced feedback management features:

- Collection of feedback from users
- Communication channels with users for submitted feedback
- Feedback management and de-duplication features
- Feedback prioritization

 \leftarrow

- Planning, progress, and resolution status notification features
- Integrated with project management tools such as EPICS



Active User Roles:	Organizer
Active Form:	ExperienceDay/Expe
Screen Size:	1728x1117
Browser:	Mozilla/5.0 (Macinto Chrome/112.0.0.0 Sa
Location Application:	https://experience10

Comments

No comments yet. Be the first to comment!

Leave a comment

works	pace information captur	ed	Issue
	p	Open	
			Accept Feedback
			Mark 'Under Review'
			Mark as Handled
		SG	Close Feedback
n Alpha	There are	0 days before this Experience starts.	
	Experience Don Completed		Move to App
	Experience source Sales Marketing Internal Email CC 20		Delete Feedback
	thes.le.come@mendix.com Notes		
	Repuir service		
		Edat Device	
		dd attensiee 🕞 Import Attensies	
erience_Edit.	page.xml		
sh; Intel Ma afari/537.36	c OS X 10_15_7) AppleWebKit/537.36 (KHTI	ML, like Gecko)	
	oud.com/index.html		

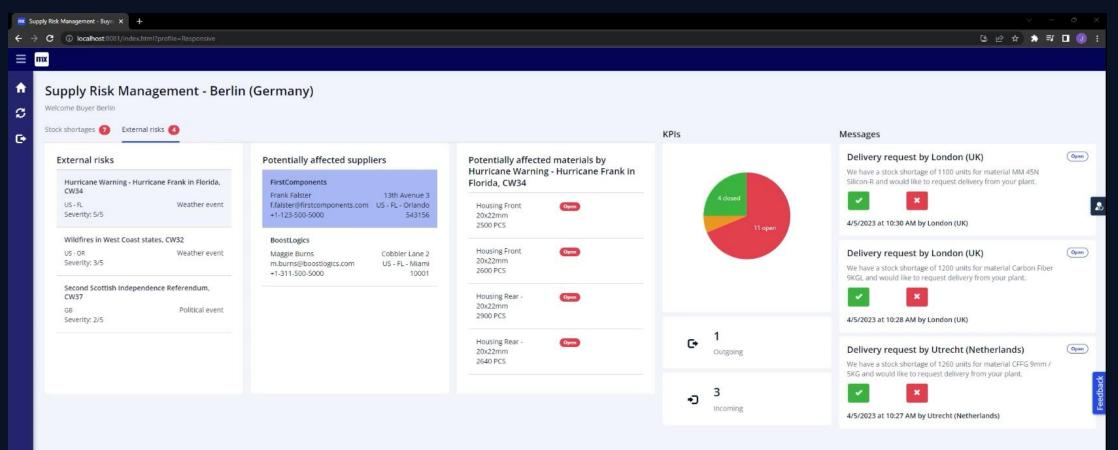
Feedback Widget

 \leftarrow

Mendix provides the Mendix Feedback Widget to empower endusers to submit feedback from the context of the app itself.

Feedback items are submitted through the widget into the Feedback section of the app project in the Developer Portal.

This allows end-users to easily provide valuable feedback to the app development team including tagged screenshots.



23



Mini Surveys

 \leftarrow

Mini-surveys provide a simple, standard way of getting feedback from your users in the form of a questionnaire.

Survey responses are submitted through the widget into the Developer Portal.

This allows end-users to easily provide valuable feedback to the app development team.

NewsAggregator 🗘

← Back to Overview

New Reporting Satisfaction Survey

Settings Implementation Responses Test data

Survey ID: NEW-01 📋

Goal

Find out how satisfied users are with the new article reporting mechanism

Conditions

Where

On the home page

How & When When they first land on the page after login

Target User Group

Regular users only

Settings

 Runtime

 Starts on:
 May 31, 2023 08:00

 Ends on:
 Jun 14, 2023 20:00

Toaster Placement
Bottom right

Questions

NewsAggregator

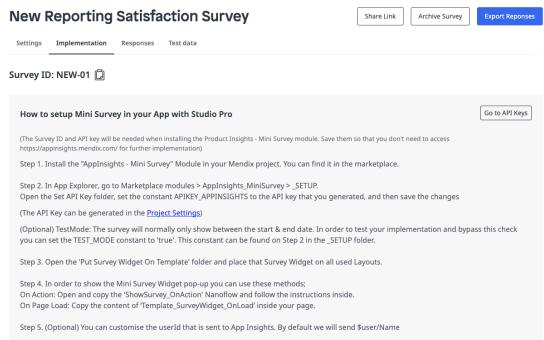
Question 1: How satisfied are you with the Type: Ratings Scale: Emoji Required: Yes

Question 2: Do news article appear frequ

Type: Multiple Choice Options: - Not frequently enough - About right - Too frequently Required: Yes

Share Link	Archive Survey	Export Reponses
		Edit Settings

← Back to Overview



Step 6. Add the "AppInsights_MiniSurvey.User" user role to all the system roles which might use survey in the Project security.

Security & Governance

 \leftarrow

mx mendix A Siemens Business

Mendix security certifications

The most secure Low-Code platform in the market

Mendix complies with the following third-party security certifications and assurance reports:

- ISO/IEC 27001 Certification \bullet
- ISO/IEC 27017 Certification \bullet
- ISO/IEC 27018 Certification \bullet
- ISAE 3000 Type II Assurance Report \bullet
- ISAE 3402 Type II Assurance Report \bullet
- FSQS & FSQS-NL \bullet

 \leftarrow

SOC 1 Type II Assurance Report \bullet

The Platform handles known security threats in the runtime and cloud. Each month the entire platform is pen-tested based on:

- OWASP \bullet
- \bullet
- \bullet Manual)

For vulnerability management, a program is in place for continuous monitoring of the security posture of the Mendix Platform.

Integrated Identity Management Support:

 \bullet

ISSAF (Information Systems Security Assessment Framework) OSSTMM (Open Source Security Testing Methodology

Before a release is shipped, the release is scanned by Snyk, Veracode, and SonarQube.

OpenID, OAuth, SAML, LDAP

Mendix security certifications

The most secure Low-Code platform on the market



Certifications

 \leftarrow

- ISO/IEC 27001 Certification
- PCI DSS Level 1 Service Provider
- Cyber Essentials (UK)
- CSA STAR Certification Level One
- ISO 22301 Business Continuity Management
- ISO/IEC 27017 Security in the Cloud
- ISO/IEC 27018 Protection PII
- NEN 7510 Certification
- HIPAA & HITECH Letter
- FSQS and FSQS-NL
- ISO 9001
- ISO/IEC 27701 Privacy Management System



Attestations Reports

- ISAE 3000 Type II Assurance ٠
- ISAE 3402 Type II Assurance ٠
- SOC 1 Type II Assurance ٠
- SOC 2 Type II Assurance •
- SOC 3 Type II Assurance •
- FedRAMP Moderate ۲
- DigiD NL ۲
- C5 (H1 2023 Delayed due to CF A Audit) ۲
- TISAX (H1 2023) ۰
- ENS (Spain) ۲

• GxP

Customer Specific

- Siemens ACP Level 2 •
- SAP SolEx partner •
- Volkswagen DCSO Level 2 •
- Johnson & Johnson GxP
- GSK GxP •

Control Center Easily maintain and manage members, apps, and groups



Apps

 \leftarrow

- •Overview of active and deactivated app
- •Deactivate/delete apps
- •App info like App ID, members, and team role



Members

- •List of active, deactivated, and external members
- •Activate/deactivate members and invite or remove members to apps
- •Member details like app access, role, certification, etc.



Groups

- •Centralize access management by setting up App Access Groups
- •Choose specific app environment node and user roles that can access the app

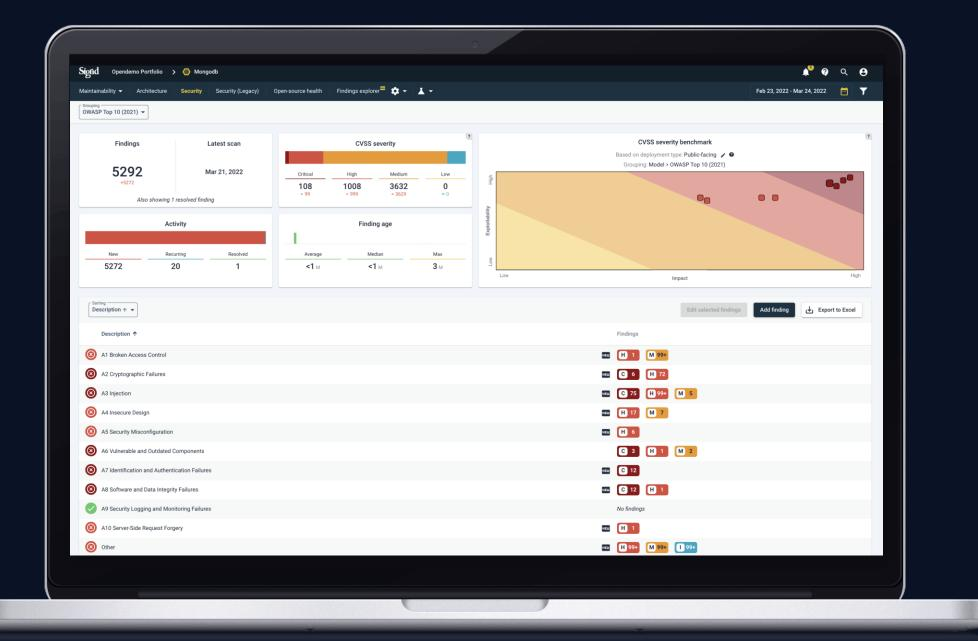
Security without headaches – QSM

1 platform, 1 single version of the truth, clear prioritization of issues, and easy to use for all teams.

- Full software security portfolio scanning platform.
- Ensuring that you meet the highest security standards and prioritize changes.
- It scans the following:

 \leftarrow

- Mendix-specific Misconfiguration checks
- Java/JavaScript (SAST)
- Vulnerabilities in Open-source (SCA)
- Software Bill of Materials
- It works in three steps:
 - 1. Scan the code for vulnerabilities
 - 2. Rank for compliance
 - 3. Recommend for risk mitigation



SG

Global 24/7 learning: Academy & Community

Get started with **Mendix Academy**

Check out our online Learning Paths to get started building your skills!

Choose an Online Learning Path

 \leftarrow





Classroom

Mendix offers virtual and regular classroom courses that align with the learning paths, giving you a hands-on training experience. To start with the fundamentals, sign up for the Rapid Developer Classroom Course. To take your skills to the next level and drive digital innovation, check out the Advanced Developer Classroom Course.

Get started on your learning journey with the right path. You can either

Online

modules &

learning

paths

감

Webinars

Mendix provides a free series of live and interactive webinars that will help you to understand the inner-workings of the platform. Our wide range of webinar topics include UX, Java, REST integration, QA, mobile, and performance. Whether you're just getting started with Mendix or you're a seasoned veteran developer, there's something for everyone!

Learning Paths

away or filter by role, level or topic



Certifications

The Mendix Developer Certification Program will help to boost your career b validating your knowledge, skill level, and contributions to the Men A certification obtained at the Rapid Developer, Intermediate De Developer and Expert Developer levels contributes to your ran and it will be directly visible to the Mendix community.

Get certified



Highlights from Forum

Latest questions Can't style PDF

Ideas

LM Hello, I really want some custom styling on a PDF file. I followed this documentation: https://docs.mendix.com/refguide/document-templates. But I can not style anything like headers, paragraphs or titles, because the headers and..

Collaborate with over



how to use Iframe to Open an external webpage ? team I want to open an external app from the Mendix app. Should yo IFrame or is there any idea how to do this?





Kyota Yokoo Avoid database inconsistencies that occur when migrating attribute If the attribute type is changed to an unsupported type, an error will be displayed

at startup, https://docs.mendix.com/refguide/attributes-type-migration#2-2conversion-table This is documented, but it would be good to avoid th...

Re: Data Grid 2 Show/Hide to user based and default filters as in data

grid. Able to Show/Hide Fields to be based on the user and also able to reset to default would be really helpful. Also if we could provide all the features had in normal data grid.

Trending topic

Studio Pro Widgets Other Microflows

70% of auestions answered in 30 mins

Ashok Kata

opart Maas



Attend or

watch

webinars



Search. ask and answer questions 24/7

Upcoming Meetu

Appraisal App &

Networking

Ordina Belgium

Find Meetups near me

Building a Native Damag

Monday November 29 . 2021



Savvy Kaushik Mendix Developer at Gillz Alphen aan den Riin, Netherlands



Toronto, Canada

Sr. Consultant at Accenture

Brian Su

Dana Hunter Consultant at A Wireless Golden, United States

Robin Vervuren IT Professional at Goodzo Breda area, Netherlands

Richard Saunders Product Manager at Appti Cape Town, South Africa

CSS, Design, Design Thinking, HTML, JavaScript 1 rchitecture, AWS, Azure, Business Analysis, C#, CSS, Data Analysis, Database Design...

Sort by Newest

2 mix

1 🔛 Design Thinking, Java

1 🔛 ation. Business Analys usiness Process Modeling, Data Ar

1 1 s Modeling, Design, Desi

Q e.g. "John" or "Mendix" 53856 Deve earch by developer name Search by company name MVP □ Is MVP Certification Level Community Mer Rapid Develo Advanced Expert De Find a Developer Industries Busines Constru

Energy Financial Ser Healthcare Show more

Search

Geographical Focus

Netherlands

- Mendix 7 Reference Guide
- Mendix 7 How-to's
- Developer Portal Deployment
- APL& SDK
- Best Practices & Support
- Release Notes
- Application Test Suite
- Application Performance Monito
- Application Quality Monitor
- Community
- Mendix 6 Reference Guide Mendix 5 Reference Guide
- Mendix 6 How-to's
- Mendix 5 How-to's

How can we help you?

Find, collaborate, and contribute to build better apps.

Q Search documentation

Featured

API Documentation Build a Mobile To-Do App Build a Simple HRM App Desktop Modeler Mendix Tutorials SAP Tutorial Start with a Blank App Starter App Tutorial Use App Store Content in the Desktop Modeler XPath

Search our online **How-Tos**

Get the latest news



